

ETA-Danmark A/S Göteborg Plads 1 DK-2150 Nordhavn Tel. +45 72 24 59 00 Internet www.etadanmark.dk Authorised and notified according to Article 29 of the Regulation (EU)
No 305/2011 of the European Parliament and of the Council of 9 March 2011



European Technical Assessment ETA-21/0028 of 2021/01/03

I General Part

Technical Assessment Body issuing the ETA and designated according to Article 29 of the Regulation (EU) No 305/2011: ETA-Danmark A/S

Trade name of the construction product:

Astro PFP FR EX Mortar

Product family to which the above construction product belongs:

Fire Stopping and Sealing Product:

Penetration Seals

Manufacturer:

Astroflame Fireseals Ltd Intumescent House, Unit 8 The IO Centre, Stephenson Road, Segensworth, Fareham, Hampshire PO15 5RU

Manufacturing plant:

A/003

This European Technical Assessment contains:

64 pages including 1 annex which form an integral part of the document

This European Technical Assessment is issued in accordance with Regulation (EU) No 305/2011, on the basis of: EAD 350454-00-1104, September 2017

This version replaces:

Translations of this European Technical Assessment in other languages shall fully correspond to the original issued document and should be identified as such.

Communication of this European Technical Assessment, including transmission by electronic means, shall be in full. However, partial reproduction may be made, with the written consent of the issuing Technical Assessment Body. Any partial reproduction has to be identified as such.

Table of Contents

| I. | SPE | CIFIC PARTS OF THE EUROPEAN TECHNICAL ASSESSMENT |
|----|--------|--|
| | 1 | Technical description of the product |
| | | Specification of the intended uses of the product in accordance with the applicable European Assessment Document (Hereinafter EAD): EAD 350454-00-1104 |
| | 3 | Performance of the product and references to the methods used for its assessment |
| | | ASSESSMENT AND VERIFICATION OF CONSTANCY OF PERFORMANCE (HEREINAFTER AVCP) SYSTEM APPLIED, WITH REFERENCE TO ITS LEGAL BASE |
| | 5 | Technical details necessary for the implementation of the AVCP system, as provided for in the applicable EAD |
| A۱ | INEX A | – Resistance to Fire Classification – Astro PFP FR EX Mortar |
| | A.1 | Rigid wall constructions according to 1.2.1 with wall thickness of minimum 150 mm |
| | A.1. | Cable penetration seal with 50 mm deep Astro PFP FR EX Mortar backed with mineral fibre board |
| | A.1. | Pipe penetration seal with 50 mm deep Astro PFP FR EX Mortar backed with mineral fibre board |
| | A.1. | Pipe penetration seal with 50 mm deep Astro PFP FR EX Mortar backed with mineral fibre board |
| | A.1. | 4 Cable penetration seal with 100 mm deep Astro PFP FR EX Mortar |
| | A.1. | 5 Pipe penetration seal with 100 mm deep Astro PFP FR EX Mortar 1 |
| | A.1. | 6 Pipe penetration seal with 100 mm deep Astro PFP FR EX Mortar |
| | A.1. | .7 Pipe penetration seal with 100 mm deep Astro PFP FR EX Mortar |
| | A.1. | Pipe penetration seal with 100 mm deep Astro PFP FR EX Mortar |
| | A.1. | 9 Pipe penetration seal with 50 mm deep Astro PFP FR EX Mortar to both faces |
| | A.2 | Rigid floor constructions according to 1.2.1 with floor thickness of minimum 150 mm |
| | A.2. | .1 Cable penetration seal with 50 mm deep Astro PFP FR EX Mortar backed with mineral fibre board |
| | A.2. | 2 Pipe penetration seal with 50 mm deep Astro PFP FR EX Mortar backed with mineral fibre board |
| | A.2. | Pipe penetration seal with 50 mm deep Astro PFP FR EX Mortar backed with mineral fibre board |
| | A.2. | 4 Cable penetration seal with 100 mm deep Astro PFP FR EX Mortar |
| | A.2. | 5 Pipe penetration seal with 100 mm deep Astro PFP FR EX Mortar |
| | A.2. | 6 Pipe penetration seal with 100 mm deep Astro PFP FR EX Mortar |
| | A.2. | .7 Pipe penetration seal with 100 mm deep Astro PFP FR EX Mortar |
| | A.2. | 8 Pipe penetration seal with 100 mm deep Astro PFP FR EX Mortar |
| | A.2. | 9 Pipe penetration seal with 100 mm deep Astro PFP FR EX Mortar 4 |
| | A.2. | 10 Pipe penetration seal with 50 mm deep Astro PFP FR EX Mortar 4 |
| | A.2. | Pipe penetration seal with 50 mm deep Astro PFP FR EX Mortar |
| | A.2. | Pipe penetration seal with 50 mm deep Astro PFP FR EX Mortar |
| | A.2. | Pipe penetration seal with 50 mm deep Astro PFP FR EX Mortar |
| | A.2. | Cable penetration seal with 150 mm deep Astro PFP FR EX Mortar |
| | A.3 | Flexible wall constructions according to 1.2.1 with wall thickness of minimum 100 mm |
| | A.3. | Cable penetration seal with 25 mm deep Astro PFP FR EX Mortar to both faces backed with 50 mm mineral fibre board 5 |
| | A.3. | 2 Pipe penetration seal with 25 mm deep Astro PFP FR EX Mortar to both faces backed with 50 mm mineral fibre board 5 |
| | A.3. | Pipe penetration seal with 25 mm deep Astro PFP FR EX Mortar to both faces backed with 50 mm mineral fibre board 5 |
| | A.3. | Pipe penetration seal with 25 mm deep Astro PFP FR EX Mortar to both faces backed with 50 mm mineral fibre board 5 |
| | A.3. | 5 Pipe penetration seal with 25 mm deep Astro PFP FR EX Mortar to both faces backed with 50 mm mineral fibre board 6 |
| | A.3. | Pipe penetration seal with 25 mm deep Astro PFP FR EX Mortar to both faces backed with 50 mm mineral fibre board 6 |
| | A.3. | 7 Pipe penetration seal with 50 mm deep Astro PFP FR EX Mortar to both faces |

I. SPECIFIC PARTS OF THE EUROPEAN TECHNICAL ASSESSMENT

1 Technical description of the product

- 1) Astro PFP FR EX Mortar is a gypsum based mortar material, used to reinstate the fire resistance performance of wall and floor constructions where they have been provided with apertures for the penetrations of multiple services.
- 2) Astro PFP FR EX Mortar is supplied as a dry material and is mixed with water to the required ratio prior to installation.
- 3) Astro PFP FR EX Mortar when mixed is self-supporting in a wall and floor orientation and may be used with or without a permanent mineral fibre backing material depending upon the require application and classification (see Annex A).
- 4) Astro PFP FR Pipe Wraps are required to be used in conjunction with Astro PFP FR EX Mortar depending upon the required application and classification (see Annex A). Astro PFP FR Pipe Wraps are the subject of ETA 21/0027.
- 5) The applicant has submitted a written declaration that Astro PFP FR EX Mortar does not contain substances which have to be classified as dangerous according to Directive 67/548/EEC and Regulation (EC) No 1272/2008 and listed in the "Indicative list on dangerous substances" of the EGDS taking into account the installation conditions of the construction product and the release scenarios resulting from there.
 - In addition to the specific clauses relating to dangerous substances contained in this European Technical Assessment, there may be other requirements applicable to the products falling within its scope (e.g. transposed European legislation and national laws, regulations and administrative provisions). In order to meet the provisions of the Construction Products Regulation, these requirements need also to be complied with, when and where they apply.
- 6) The use catagory of Astro PFP FR EX Mortar in relation to BWR 3 (Hygiene, health and environment) is IA1

2 Specification of the intended uses of the product in accordance with the applicable European Assessment Document (Hereinafter EAD): EAD 350454-00-1104

Detailed information and data is given in Annex A.

- 1) The intended use of Astro PFP FR EX Mortar is to reinstate the fire resistance performance of flexible wall, rigid wall and floor constructions where they are penetrated by various cables, trays and metallic, plastic and composite pipes.
- 2) The specific elements of construction that the system Astro PFP FR EX Mortar may be used to provide a penetration seal in, are as follows:

a. Flexible walls: The wall must have a minimum thickness of 100 mm and comprise

steel studs or timber studs st lined on both faces with minimum 2 layers

of 12.5 mm thick boards.

b. Rigid walls: The wall must have a minimum thickness of 100 mm and comprise

concrete, aerated concrete or masonry, with a minimum density of

650 kg/m³.

c. Rigid floors: The floor must have a minimum thickness of 150 mm and comprise

aerated concrete or concrete with a minimum density of 650 kg/m³.

The supporting construction must be classified in accordance with EN 13501-2 for the required fire resistance period.

- 3) The System Astro PFP FR EX Mortar may be used to provide a penetration seal with cables, cable trays, plastic pipes, composite pipes and metallic pipes with and without insulation, with mixed services in the same seal/aperture (for details see Annex A).
- 4) The system Astro PFP FR EX Mortar may be used to seal apertures in the separating element up to 2400mm wide by 1200mm high in a wall, and 2400mm by 1200 mm in a floor. The minimum permitted separation between adjacent seals/apertures is 200mm. Services within the system Astro PFP FR EX Mortar seal do not require a minimum separation, except where specifically detailed in Annex A.
- 5) Services in floors shall be supported at 250mm and 400mm from the top face. Services in walls shall be supported at 270mm and 470mm from both faces of the wall.
- 6) The provisions made in this European Technical Assessment are based on an assumed working life of the Astro PFP FR EX Mortar of 30 years, provided that the conditions laid down in the manufacturers specifications concerning packaging/transport/ storage/installation/use/repair are met. The indications given on the working life cannot be interpreted as a guarantee given by the producer or the Technical Assessment Body but are to be regarded only as a means for choosing the right products in relation to the expected economically reasonable working life of the works.
- 7) Type Z₂: Intended for uses in internal conditions with humidity lower than 85 % RH excluding temperatures below 0°C, without exposure to rain or UV.

^{*} no part of the penetration seal may be closer than 100 mm to a stud, the cavity must be closed between the penetration seal and the stud, and minimum 100 mm of insulation of class A1 or A2 according to EN 13501-1 must be provided within the cavity between the penetration seal and the stud.

3 Performance of the product and references to the methods used for its assessment

| Product-type: Mortar | Intended use: Penetration Seal |
|-------------------------------------|---|
| Essential characteristic | Product Performance |
| BWF | R 2 Safety in case of fire |
| Reaction to fire | Class 'A1' |
| Resistance to fire | Annex A |
| BWR 3 Hyg | iene, health and environment |
| Air permeability | No performance assessed |
| Water permeability | No performance assessed |
| Content, emission and/or release of | Use categories: IA1, S/W3 |
| dangerous substances | Declaration of manufacturer |
| 1 | BWR 4 Safety in use |
| Mechanical resistance and stability | |
| Resistance to impact/movement | Suitable for use in walls and floors in Zone Types I, II, III & IV* |
| Adhesion | |
| Durability | Z ₂ |
| BWR 5 | 5 Protection against noise |
| Airborne sound insulation | No performance assessed |
| BWR 6 Energ | gy economy and heat retention |
| Thermal properties | No performance assessed |
| Water vapour permeability | No performance assessed |

^{*}At dimensions up to those given in 2 4) and with soft and hard body impact

4 ASSESSMENT AND VERIFICATION OF CONSTANCY OF PERFORMANCE (HEREINAFTER AVCP) SYSTEM APPLIED, WITH REFERENCE TO ITS LEGAL BASE

According to the decision 1999/454/EC – Commission Decision of date 22nd June 1999 on the procedure for attesting the conformity of construction products pursuant to Article 20(2) of Council Directive 89/106/EEC as regards fire stopping, fire sealing and fire protective products, published in the Official Journal of the European Union (OJEU) L178/52 of 14/07/1999, see http://eur-lex.europa.eu/JOIndex.do) of the European Commission¹, as amended, the system(s) of assessment and verification of constancy of performance (see Annex V to Regulation (EU) No 305/2011) given in the following table(s) applies (apply).

| Product(s) | Intended use(s) | Level(s) or class(es) | System(s) |
|--|--|-----------------------|-----------|
| Fire stopping and Fire Sealing Products | For fire compartmentation and/or fire protection or fire performance | Any | 1 |

5 <u>Technical details necessary for the implementation of the AVCP system, as provided for in the applicable EAD</u>

Technical details necessary for the implementation of the AVCP system are laid down in the control plan deposited at ETA-Danmark A/S prior to CE marking

Issued in Copenhagen on 2021-01-03 by

Thomas Bruun

Managing Director, ETA-Danmark

 $^{^{1}}$ Official Journal of the European Communities L178/52 of 14/7/1999

ANNEX A - Resistance to Fire Classification - Astro PFP FR EX Mortar

A.1 Rigid wall constructions according to 1.2.1 with wall thickness of minimum 150 mm

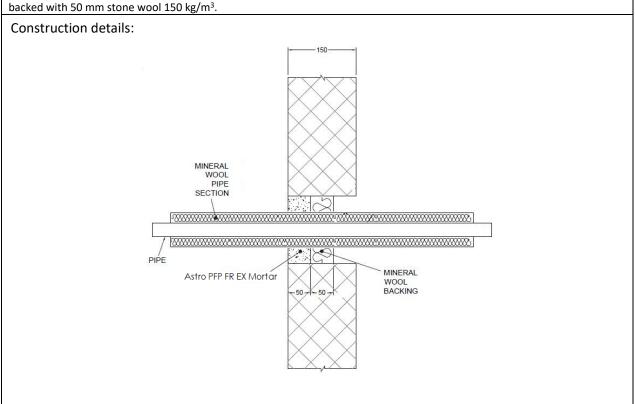
A.1.1 Cable penetration seal with 50 mm deep Astro PFP FR EX Mortar backed with mineral fibre board

A.1.1.1 Single side penetration seal with cables

| Services | Maximum aperture | Classification |
|---|------------------------|-----------------------|
| None (blank) | 2400 mm | E 180, EI 120 |
| Single electrical cables up to 21 mm Ø | wide x 1200 mm high | E 180, EI 60 |
| Single electrical cables up to 21 mm Ø | 80 x 80 mm | E 240, EI 60 |
| Electrical cables up to 21 mm \emptyset (single, bundled and on trays) | | E 180, EI 60 |
| Electrical cables up to 50 mm \emptyset (single, bundled and on trays) | | E 180, EI 45 |
| Electrical cables up to 80 mm Ø (single, bundled and on trays) | | E 120, EI 45 |
| Telecommunication cables up to 21 mm Ø (single or bundles up to 100 mm Ø) | 2400 mm wide x 1200 | E 180, EI 90 |
| Steel cable trays & ladders | mm high | E 180, EI 60 |
| Non-sheathed wires up to 17 mm Ø | | E 180, EI 45 |
| Non-sheathed wires up to 24 mm Ø | | E 180, EI 30 |
| Copper conduit up to 16 mm Ø | | E 180 C/U, EI 30 C/U |
| Steel conduit up to 16 mm Ø | | E 180 C/U, EI 60 C/U |
| PVC conduit up to 16 mm Ø | | E 180 C/U, E 180 C/C, |
| | | EI 60 C/U, EI 60 C/C |

A.1.2 Pipe penetration seal with 50 mm deep Astro PFP FR EX Mortar backed with mineral fibre board

Penetration Seal: CS (Continuous Sustained) insulated metallic pipes (single) fitted at any position within the aperture (min. separation 30 mm from seal edges, with 50 mm Astro PFP FR EX Mortar to either sides of the wall (or any position in between), backed with 50 mm stone wool 150 kg/m³.

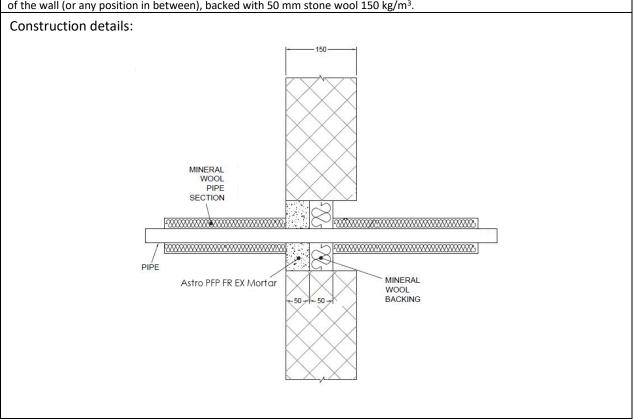


A.1.2.1 Single side penetration seal with pipes

| Services | Maximum aperture | Insulation | Classification |
|--|--------------------------------|---------------------------------------|----------------------|
| Steel pipe 219 diameter/ 5-14.2 mm wall | 2400 mm wide x 1200 mm high | 30 mm stone wool 80 kg/m ³ | E 120 C/U, EI 90 C/U |

A.1.3 Pipe penetration seal with 50 mm deep Astro PFP FR EX Mortar backed with mineral fibre board

Penetration Seal: LI (Local Interrupted) or CI (Continuous Interrupted) insulated metallic and composite pipes (single) fitted at any position within the aperture (min. separation 30 mm from seal edges, with 50 mm Astro PFP FR EX Mortar to either sides of the wall (or any position in between), backed with 50 mm stone wool 150 kg/m³.



A.1.3.1 Single side penetration seal with pipes

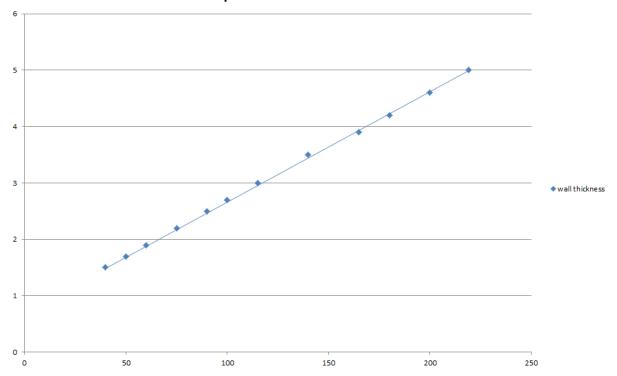
| Services | Maximum aperture | Insulation | Classification |
|---|--------------------------------|--|-----------------------|
| Copper pipe up to 12 mm diameter/ 0.9-5 mm wall | 70 x 70 mm | 1000 mm long, 20 mm stone wool 80 kg/m³ | EI 240 C/C |
| Copper pipe up to 54 mm diameter/ 1-14.2 mm wall | 115 x 115 mm | 1000 mm long, 20 mm stone wool 80 kg/m³ | E 240 C/C, EI 120 C/C |
| Copper pipe up to 54 mm diameter/ 1-14.2 mm wall | 2400 mm wide v | 1000 mm long, 20 mm stone wool 80 kg/m³ | E 180 C/C, EI 120 C/C |
| 75 mm Alupex composite pipe with 7.5 mm wall | 2400 mm wide x 1200 mm high | 600 mm long, 32 mm Elastomeric insulation minimum class B-s3,d0 | EI 60 C/C |

Page 12 of 64 of European Technical Assessment ETA-21/0028 issued on 2021-01-03

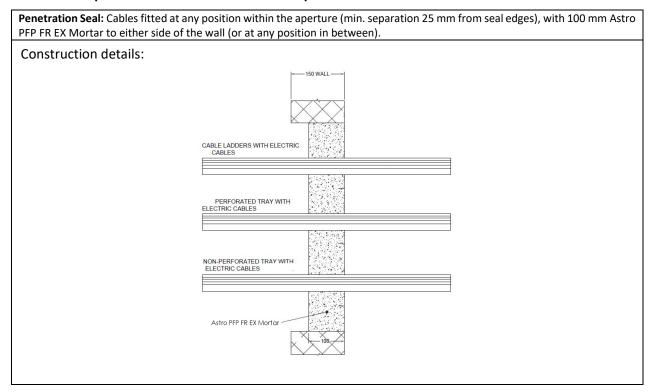
| Services | Maximum | Insulation | Classification |
|------------------------------------|-------------------|--------------------------------------|-----------------------|
| Mild or stainless steel pipe | aperture | | |
| 40 mm diameter/1.5-14.2 mm wall* | 100 x 100 mm | 1000 mm long, 20 | EI 240 C/U |
| 40 mm diameter/1.5-14.2 mm wall* | | mm Stone wool insulation 80 kg/m³ | E 180 C/U, EI 120 C/U |
| 40 mm diameter/1.5-14.2 mm wall* | | | |
| 50 mm diameter/1.7-14.2 mm wall* | | | |
| 60 mm diameter/1.9-14.2 mm wall* | | | |
| 75 mm diameter/2.2-14.2 mm wall* | | - | |
| 90 mm diameter/2.5-14.2 mm wall* | 2400 mm wide x | | |
| 100 mm diameter/2.7-14.2 mm wall* | 1200 mm high | | |
| 115 mm diameter/3-14.2 mm wall* | 1200 11111 111611 | | E 120 C/U, EI 90 C/U |
| 140 mm diameter/3.5-14.2 mm wall* | | insulation 80 kg/m ³ | |
| 165 mm diameter/ 3.9-14.2 mm wall* | | | |
| 180 mm diameter/ 4.2-14.2 mm wall* | | | |
| 200 mm diameter/ 4.6-14.2 mm wall* | | | |
| 219 mm diameter/ 5.0-14.2 mm wall* | | | |

^{*} Typical pipe diameters shown, see below graph for intermediate sizes

Pipe diameter vs Wall thickness



A.1.4 Cable penetration seal with 100 mm deep Astro PFP FR EX Mortar

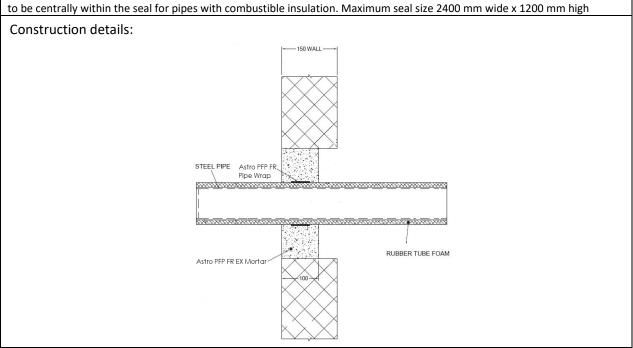


A.1.4.1 Single side penetration seal with cables

| Services | Maximum aperture | Classification |
|--|----------------------|------------------------|
| None (blank) | | EI 240 |
| Electrical cables up to 21 mm \emptyset (single, bundled and on trays) | ngle, bundled and on | |
| Electrical cables up to 80 mm \emptyset (single, bundled and on trays) | 2400 mm | E 240, El 60 |
| Cables up to 21mm Ø in tied bundles up to 100mm Ø | wide x 1200 | EI 120 |
| Steel cable trays & ladders | mm high | F 120 FLC0 |
| Non-sheathed cables up to 24 mm Ø | | E 120, El 60 |
| Copper conduit up to 16 mm Ø | | E 180 C/U, EI 30 C/U |
| Steel conduit up to 16 mm Ø | | E 180 C/U, EI 60 C/U |
| PVC conduit up to 16 mm Ø | | EI 240 C/U, EI 240 C/C |

A.1.5 Pipe penetration seal with 100 mm deep Astro PFP FR EX Mortar

Penetration Seal: CS (Continuous Sustained) insulated metallic pipes fitted at any position within the aperture (min. separation 10 mm from seal edges), with 100 mm Astro PFP FR EX Mortar to either side of the wall. Astro PFP FR Pipe Wraps are required to be centrally within the seal for pipes with combustible insulation. Maximum seal size 2400 mm wide x 1200 mm high

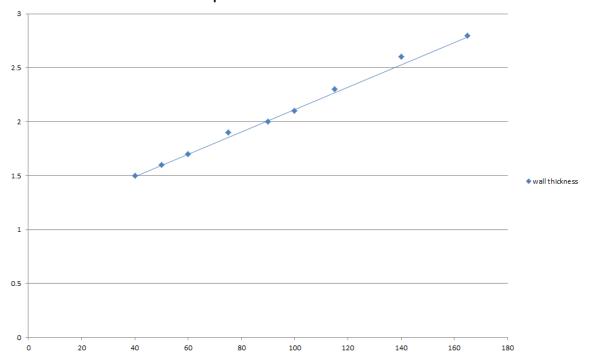


A.1.5.1 Single side penetration seal with pipes

| Services | Wrap | Insulation | Classification |
|-----------------------------------|----------------------|---------------------------|-------------------------|
| Mild or stainless steel pipe | | | |
| 40 mm diameter/1.5-14.2 mm wall | | 13 mm | |
| | | Elastomeric | |
| | | insulation | EI 240 C/U |
| | 1 off 50 x 3.6mm | minimum class B- | |
| | Astro PFP FR Pipe | s3,d0 | |
| 165 mm diameter/4.5-14.2 mm wall | Wrap, fitted central | 9 mm Elastomeric | |
| | | insulation | E 240 C/U, EI 30 C/U |
| | | minimum class B- | 2 2 10 3, 3, 11 30 3, 3 |
| | | s3,d0 | |
| 40 mm diameter/1.5-14.2 mm wall* | | | |
| 50 mm diameter/1.6-14.2 mm wall* | | | |
| 60 mm diameter/1.7-14.2 mm wall* | | | |
| 75 mm diameter/1.9-14.2 mm wall* | 1 off 50 x 1.8mm | 13 -19 mm Elastomeric | |
| 90 mm diameter/2-14.2 mm wall* | Astro PFP FR Pipe | insulation | E 240 C/U, EI 60 C/U |
| 100 mm diameter/2.1-14.2 mm wall* | Wrap, fitted central | minimum class B- s3,d0 | L 240 C/ O/ L1 00 C/ O |
| 115 mm diameter/2.3-14.2 mm wall* | | 35,40 | |
| 140 mm diameter/2.6-14.2 mm wall* | | | |
| 165 mm diameter/2.8-14.2 mm wall* | | | |

^{*} Typical pipe diameters shown, see below graph for intermediate sizes

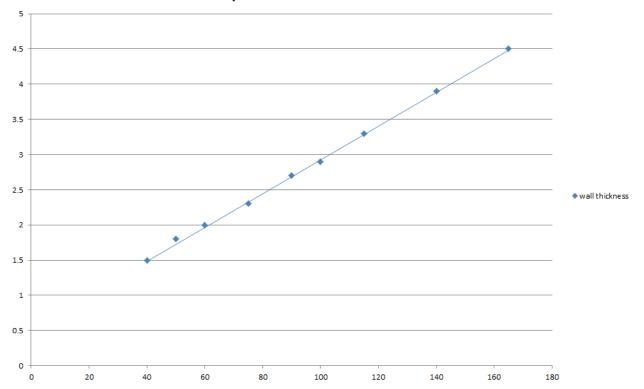




| Services | Wrap | Insulation | Classification |
|-----------------------------------|----------------------|---------------------------|------------------------|
| Mild or stainless steel pipe | | | |
| 40 mm diameter/1.5-14.2 mm wall* | | | |
| 50 mm diameter/1.8-14.2 mm wall* | | | |
| 60 mm diameter/2-14.2 mm wall* | | | |
| 75 mm diameter/2.3-14.2 mm wall* | 1 off 50 x 3.6mm | 13-25 mm Elastomeric | |
| 90 mm diameter/2.7-14.2 mm wall* | Astro PFP FR Pipe | insulation | E 180 C/U, EI 60 C/U |
| 100 mm diameter/2.9-14.2 mm wall* | Wrap, fitted central | minimum class B- s3,d0 | 2 200 0, 0, 2, 00 0, 0 |
| 115 mm diameter/3.3-14.2 mm wall* | | 55,4.5 | |
| 140 mm diameter/3.9-14.2 mm wall* | | | |
| 165 mm diameter/4.5-14.2 mm wall* | | | |

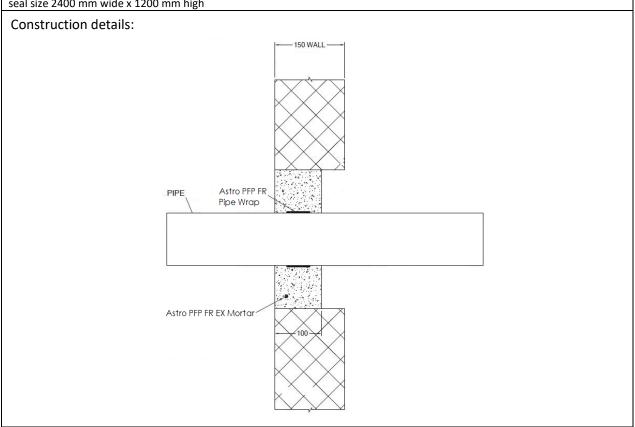
^{*} Typical pipe diameters shown, see below graph for intermediate sizes





A.1.6 Pipe penetration seal with 100 mm deep Astro PFP FR EX Mortar

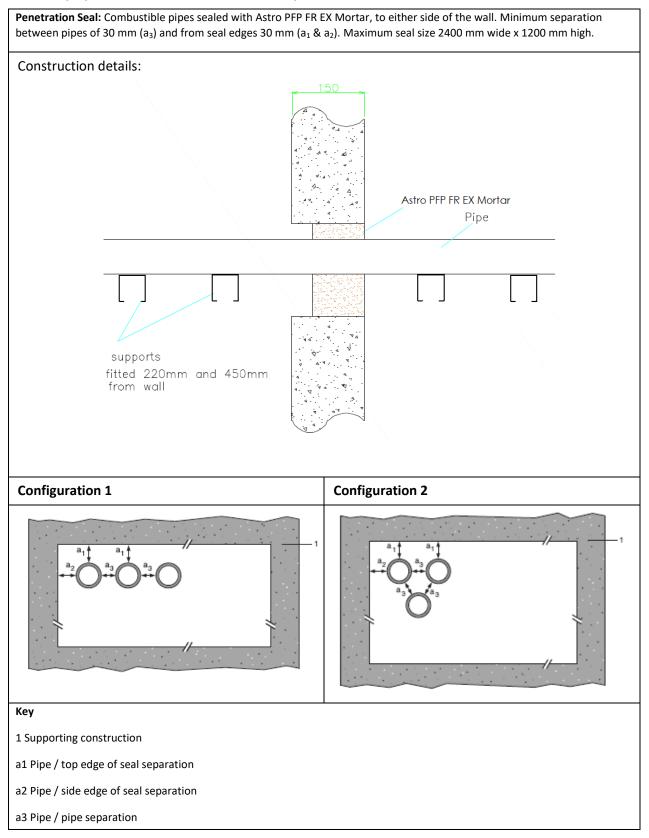
Penetration Seal: plastic pipes fitted at any position within the aperture (min. separation 10 mm from seal edges), with 100 mm Astro PFP FR EX Mortar to either side of the wall. Astro PFP FR Pipe Wraps are required to be centrally within the seal. Maximum seal size 2400 mm wide x 1200 mm high



A.1.6.1 Single side penetration seal with pipes

| Services | Wrap | Insulation | Classification |
|------------------------------------|----------------------|------------|----------------|
| PVC-U pipe according to EN 1329-1, | | | |
| EN 1452-2 and EN 1453-1, PVC-C | | | |
| according to EN 1566-1 | | | |
| 315 mm diameter/9.2 mm wall | 1 off 75 x 18 mm | | EI 120 C/C |
| | Astro PFP FR Pipe | None | |
| | Wrap, fitted central | | |

A.1.7 Pipe penetration seal with 100 mm deep Astro PFP FR EX Mortar

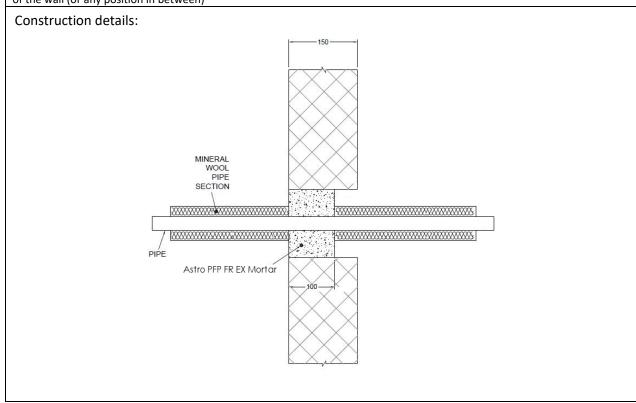


A.1.7.1 Single side penetration seal with pipes

| Services | Seal Depth | Permitted configuration for seal separation | Classification | | |
|--|---|---|------------------|--|--|
| PVC-U pipe according to EN 132 | 9-1, EN 1452-2 an | d EN 1453-1 [^] , PVC-C accord | ing to EN 1566-1 | | |
| Diameter up to 32 mm, wall thickness 1.6 – 2.4 mm | 100 mm | 1 & 2 between all specified pipes | EI 120 U/C, C/C | | |
| PE pipe according to EN 1519-1, EN 12 | PE pipe according to EN 1519-1, EN 12201-2 and EN 12006-1 ^{\$} , ABS according to EN 1455-1 and pipes made | | | | |
| from | SAN+PVC accord | ing to EN 1565-1 | | | |
| Diameter up to 32 mm, wall thickness 1.8 – 3.0 mm | 100 mm | 1 & 2 between all specified pipes | EI 120 U/C, C/C | | |
| PP pipe according to EN 1852-1: 2009 | | | | | |
| Diameter up to 32 mm, wall thickness 1.9 – 4.4 mm | 100 mm | 1 & 2 between all specified pipes | EI 120 U/C, C/C | | |

A.1.8 Pipe penetration seal with 100 mm deep Astro PFP FR EX Mortar

Penetration Seal: 1000 mm (min.) LI (Local Interrupted) or CI (Continuous Interrupted) insulated metallic pipes (single) fitted at any position within the aperture (min. separation 20 mm from seal edges, with 100 mm Astro PFP FR EX Mortar to either sides of the wall (or any position in between)

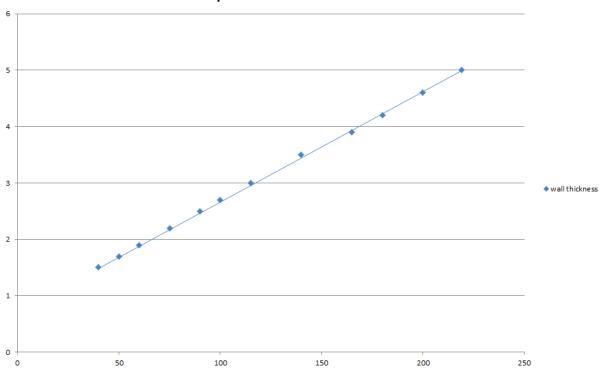


A.1.8.1 Single side penetration seal with pipes

| Services | Maximum | Insulation | Classification |
|------------------------------------|----------------|---------------------------------|-----------------------|
| Mild or stainless steel pipe | aperture | | |
| 40 mm diameter/1.5-14.2 mm wall* | | 20 mm Stone wool | EL 240 C/LL |
| | | insulation 80 kg/m ³ | EI 240 C/U |
| 40 mm diameter/1.5-14.2 mm wall* | | | |
| 50 mm diameter/1.7-14.2 mm wall* | | | |
| 60 mm diameter/1.9-14.2 mm wall* | | | |
| 75 mm diameter/2.2-14.2 mm wall* | 2400 mm wide x | | |
| 90 mm diameter/2.5-14.2 mm wall* | | | |
| 100 mm diameter/2.7-14.2 mm wall* | 1200 mm high | 30 mm Stone wool | |
| 115 mm diameter/3-14.2 mm wall* | | insulation 80 kg/m ³ | E 240 C/U, EI 120 C/U |
| 140 mm diameter/3.5-14.2 mm wall* | | | |
| 165 mm diameter/ 3.9-14.2 mm wall* | | | |
| 180 mm diameter/ 4.2-14.2 mm wall* | | | |
| 200 mm diameter/ 4.6-14.2 mm wall* | | | |
| 219 mm diameter/ 5.0-14.2 mm wall* | | | |

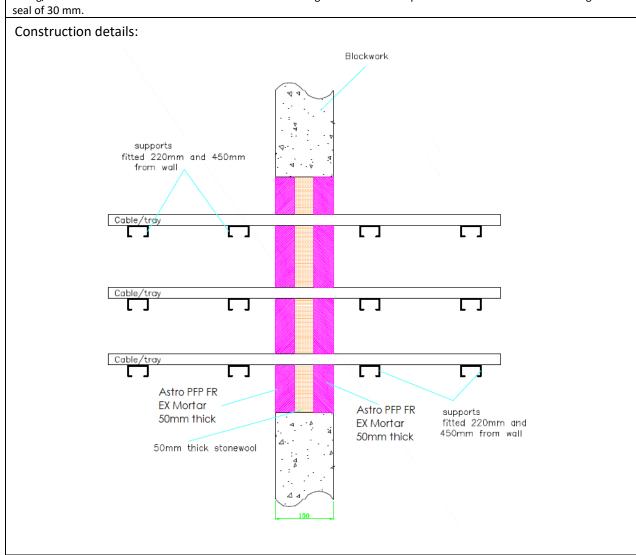
^{*} Typical pipe diameters shown, see below graph for intermediate sizes

Pipe diameter vs Wall thickness



A.1.9 Pipe penetration seal with 50 mm deep Astro PFP FR EX Mortar to both faces

Penetration Seal: Cables fitted with Astro PFP FR EX Mortar to both sides of the wall, backed with stone wool insulation board 150kg/m³. Maximum seal size of 2400 mm wide x 1200 mm high and minimum separation between cables and the edge of the seal of 30 mm.

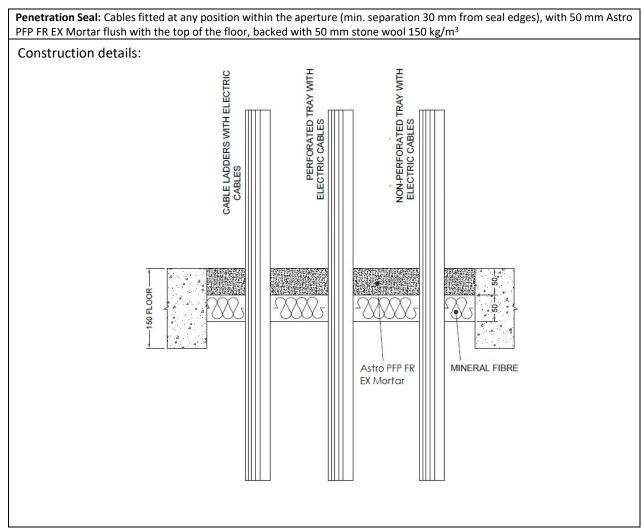


A.1.9.1 Single side penetration seal with pipes

| Services | Mortar | Backing | Insulation | Classification |
|---------------------------------------|--------|------------------------|------------|----------------|
| | depth | | | |
| Blank seals | | | | EI 240 |
| Electric cables up to 80 mm diameter, | | | | |
| single or in a bundle. | | 50 mm Stone wool No | | E 240 EI 60 |
| Steel cable trays and ladders up to | | | | L 240 LI 00 |
| 500 mm wide | FO | | | |
| Telecoms cables up to 21 mm | 50 mm | | None | |
| diameter, single or in a bundle up to |] 150 | 150 kg/m ³ | | EI 60 |
| 100 mm diameter | | | | |
| Unsheathed wire up to 24 mm | | | | F 240 FL 120 |
| diameter | | | | E 240 EI 120 |

A.2 Rigid floor constructions according to 1.2.1 with floor thickness of minimum 150 mm

A.2.1 Cable penetration seal with 50 mm deep Astro PFP FR EX Mortar backed with mineral fibre board



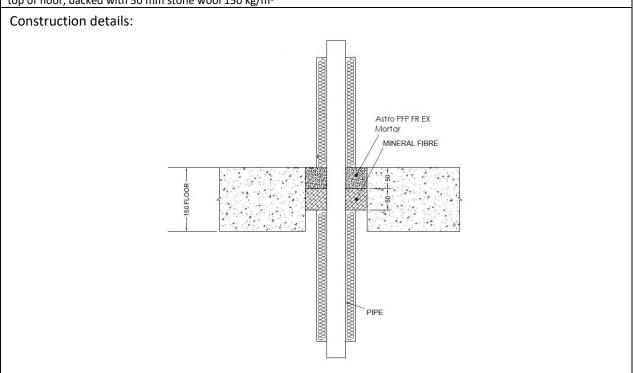
A.2.1.1 Single side penetration seal with cables

| Services | Maximum | Classification |
|---|-----------|------------------------|
| | aperture | |
| None (blank) | | EI 180 |
| Single* electrical cables up to 21 mm Ø | | E 180, EI 90 |
| Electrical cables up to 21 mm Ø (single, bundled and on | | E 180, EI 60 |
| trays) | - | |
| Electrical cables up to 80 mm Ø (single, bundled and on | | E 90, EI 45 |
| trays) | 2400 mm x | 200, 2. 10 |
| Cables up to 21mm Ø in tied bundles up to 100mm Ø | 1200 mm | EI 180 |
| Steel cable trays & ladders | | E 90, EI 60 |
| Non-sheathed wires up to 17 mm Ø | | E 180, EI 60 |
| Non-sheathed wires up to 24 mm Ø | | E 180, EI 30 |
| PVC conduit up to 16 mm Ø | | EI 180 C/U, EI 180 C/C |

^{*} To be separated by at least 30 mm

A.2.2 Pipe penetration seal with 50 mm deep Astro PFP FR EX Mortar backed with mineral fibre board

Penetration Seal: 1000 mm (min.) LI (Local Interrupted) or CI (Continuous Interrupted) insulated metallic pipes (single) fitted at any position within the aperture (min. separation 30 mm from seal edges, with 50 mm Astro PFP FR EX Mortar flush with the top of floor, backed with 50 mm stone wool 150 kg/m³

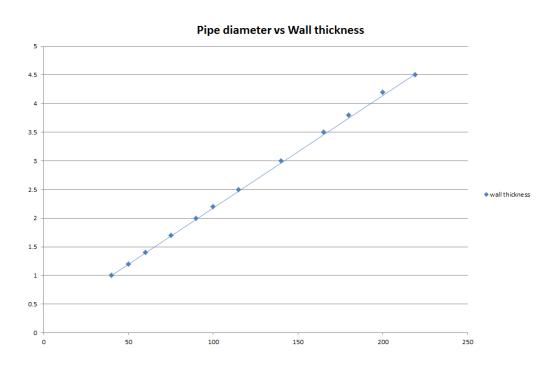


A.2.2.1 Single side penetration seal with pipes

| Services | Maximum aperture | Insulation | Classification |
|---|--------------------------------|------------------------------|-----------------------|
| Copper pipe up to 12 mm diameter/ 1-5 mm wall | 70 x 70 mm | | EI 240 C/C |
| Copper pipe up to 54 mm diameter/ 1-14.2 mm wall | 115 x 115 mm | 20 mm stone wool 80 kg/m³ | E 240 C/C, EI 180 C/C |
| Copper pipe up to 54 mm diameter/ 1-14.2 mm wall | 2400 mm wide x 1200 mm high | | EI 180 C/C |

| Services | Maximum | Insulation | Classification |
|-----------------------------------|--------------|--|----------------------|
| Mild or stainless steel pipe | aperture | | |
| 40 mm diameter/1-14.2 mm wall* | | 20 mm Stone wool insulation 80 kg/m ³ | EI 240 C/U |
| 40 mm diameter/1-14.2 mm wall* | | | |
| 50 mm diameter/1.2-14.2 mm wall* | | | |
| 60 mm diameter/1.4-14.2 mm wall* | | | |
| 75 mm diameter/1.7-14.2 mm wall* | | | |
| 90 mm diameter/2-14.2 mm wall* | - | | |
| 100 mm diameter/2.2-14.2 mm wall* | 280 x 280 mm | 30 mm Stone wool | 5 242 5/11 5/22 5/11 |
| 115 mm diameter/2.5-14.2 mm wall* | | insulation 80 kg/m ³ | E 240 C/U, EI 90 C/U |
| 140 mm diameter/3-14.2 mm wall* | | | |
| 165 mm diameter/3.5-14.2 mm wall* | | | |
| 180 mm diameter/3.8-14.2 mm wall* | | | |
| 200 mm diameter/4.2-14.2 mm wall* | | | |
| 219 mm diameter/4.5-14.2 mm wall* | | | |

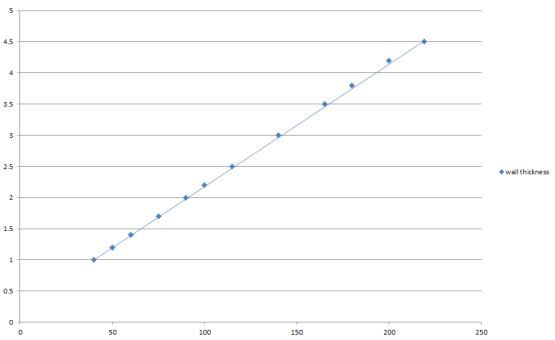
^{*} Typical pipe diameters shown, see below graph for intermediate sizes



Page 27 of 64 of European Technical Assessment ETA-21/0028 issued on 2021-01-03

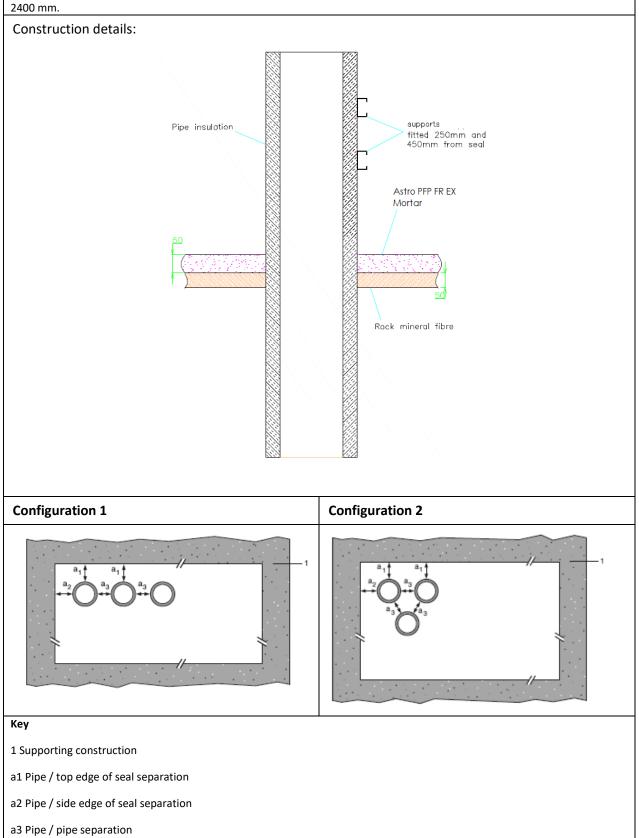
| Services | Maximum | Insulation | Classification |
|-----------------------------------|----------------------|--------------------------------------|----------------------|
| Mild or stainless steel pipe | aperture | | |
| 40 mm diameter/1-14.2 mm wall* | | 20 mm Stone wool insulation 80 kg/m³ | EI 180 C/U |
| 40 mm diameter/1-14.2 mm wall* | | | |
| 50 mm diameter/1.2-14.2 mm wall* | | | |
| 60 mm diameter/1.4-14.2 mm wall* | | | |
| 75 mm diameter/1.7-14.2 mm wall* | | | |
| 90 mm diameter/2-14.2 mm wall* | - | | |
| 100 mm diameter/2.2-14.2 mm wall* | 2400 mm x 1200 mm | 30 mm Stone wool | |
| 115 mm diameter/2.5-14.2 mm wall* | | insulation 80 kg/m ³ | E 180 C/U, EI 90 C/U |
| 140 mm diameter/3-14.2 mm wall* | | | |
| 165 mm diameter/3.5-14.2 mm wall* | | | |
| 180 mm diameter/3.8-14.2 mm wall* | 1 | | |
| 200 mm diameter/4.2-14.2 mm wall* | | | |
| 219 mm diameter/4.5-14.2 mm wall* | | | |

Pipe diameter vs Wall thickness



A.2.3 Pipe penetration seal with 50 mm deep Astro PFP FR EX Mortar backed with mineral fibre board

Penetration Seal: CS (Continuous Sustained) insulated metallic pipes fitted at any position within the aperture, with 50 mm Astro PFP FR EX Mortar, backed with 50 mm stone wool 140 kg/m³ positioned at any height within the depth of the floor. Minimum separation between penetration seals and seal edges of 30 mm (configuration 1 & 2). Maximum aperture size 1200 x 2400 mm

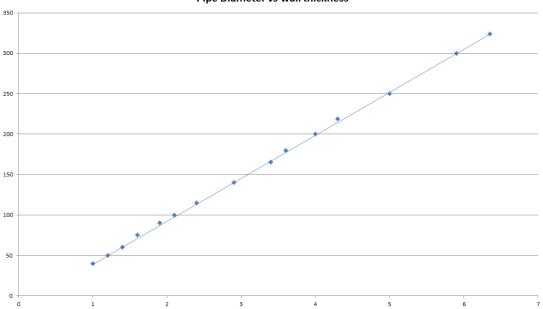


A.2.3.1

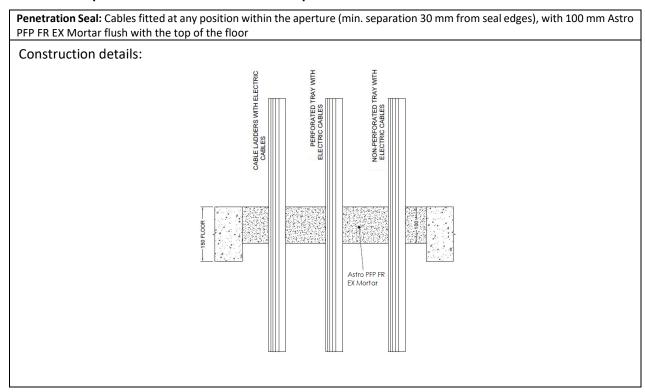
| Mild or stainless steel pipe | Insulation | Classification |
|-------------------------------------|--|----------------|
| 40 mm diameter/1-14.2 mm wall | 20 mm thick stone, mineral wool min. 80 kg/m ³ | |
| 40 mm diameter/1-14.2 mm wall* | | |
| 50 mm diameter/1.2-14.2 mm wall* | | |
| 60 mm diameter/1.4-14.2 mm wall* | | |
| 75 mm diameter/1.6-14.2 mm wall* | 30-80 mm thick stone, mineral wool min. 80 kg/m³ | |
| 90 mm diameter/1.9-14.2 mm wall* | | |
| 100 mm diameter/2.1-14.2 mm wall* | | |
| 115 mm diameter/2.4-14.2 mm wall* | | EI 180 C/U |
| 140 mm diameter/2.9-14.2 mm wall* | | (EI 240 C/U)* |
| 165 mm diameter/ 3.4-14.2 mm wall* | woormin. 80 kg/m | |
| 180 mm diameter/ 3.6-14.2 mm wall* | | |
| 200 mm diameter/ 4.0-14.2 mm wall* | | |
| 219 mm diameter/ 4.3-14.2 mm wall* | | |
| 250 mm diameter/ 5.0-14.2 mm wall* | | |
| 300 mm diameter/ 5.9-14.2 mm wall* | | |
| 324 mm diameter/ 6.35-14.2 mm wall* | | |
| PEX pipe in pipe system | Insulation | Classification |
| 15 mm diameter x 2.5 mm wall inner | None | EI 180 C/C |
| /25mm diameter outer | | (EI 240 C/C)* |

^{*} El 240 in apertures up to a maximum of 550 x 1100 mm





A.2.4 Cable penetration seal with 100 mm deep Astro PFP FR EX Mortar

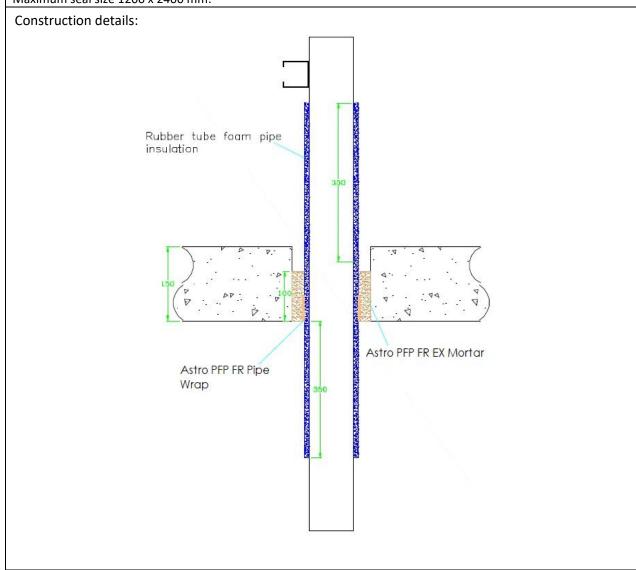


A.2.4.1 Single side penetration seal with cables

| Services | Maximum aperture | Classification |
|--|----------------------|------------------------|
| None (blank) | | EI 240 |
| Electrical cables up to 50 mm \emptyset (single, bundled and on trays) | | E 180, EI 60 |
| Electrical cables up to 80 mm \emptyset (single, bundled and on trays) | | E 120, EI 60 |
| Cables up to 21mm Ø in tied bundles up to 100mm Ø | 2400 mm x 1200 mm | E 180, EI 120 |
| Steel cable trays & ladders | 1200 111111 | E 120, EI 60 |
| Non-sheathed cables up to 17 mm Ø | | E 180, EI 90 |
| Non-sheathed cables up to 24 mm Ø | | E 180, EI 20 |
| PVC conduit up to 16 mm Ø | | EI 180 C/U, EI 180 C/C |

A.2.5 Pipe penetration seal with 100 mm deep Astro PFP FR EX Mortar

Penetration Seal: CS (Continuous Sustained) insulated metallic pipes fitted at any position within the aperture (min. separation 25 mm from seal edges and 30 mm from other services), with 100 mm Astro PFP FR EX Mortar at any position within the floor. Astro PFP FR Pipe Wraps are required to be fitted around combustible pipe insulation. Maximum seal size 1200 x 2400 mm.

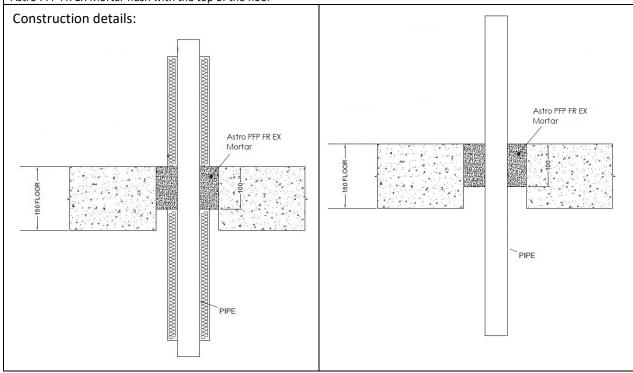


A.2.5.1 Single side penetration seal with pipes

| Services | Wrap | Insulation | Classification |
|------------------------------------|--|--|----------------------|
| Copper pipe | | | |
| 12 mm diameter/1 mm wall | 50 x 3.6 mm Astro | 9 mm Elastomeric insulation minimum class B-s3,d0 | EI 240 C/C |
| 12-54 mm diameter/1-1.2 mm wall | PFP FR Pipe Wrap fitted to the soffit | 13-25 mm Elastomeric insulation minimum class B-s3,d0 | E 240 C/C, EI 60 C/C |
| Geberit Mepla MLC (PE-Xb/Aluminium | /PE-HD pipe) | T | |
| 16 mm diameter/2.25 mm wall | | 9 mm Elastomeric insulation minimum class B-s3,d0 | EI 240 C/C |
| 16 mm diameter/2.25 mm wall | | | |
| 20 mm diameter/2.5 mm wall | | | |
| 26 mm diameter/3 mm wall | | | |
| 32 mm diameter/3 mm wall | | 9-13 mm Elastomeric | |
| 40 mm diameter/3.5 mm wall | | insulation minimum class B-s3,d0 | E 240 C/C, EI 90 C/C |
| 50 mm diameter/4 mm wall | | , | |
| 63 mm diameter/4.5 mm wall | 50 x 3.6 mm Astro | | |
| 75 mm diameter/4.7 mm wall | PFP FR Pipe Wrap fitted to the soffit | | |
| 16 mm diameter/2.25 mm wall | | | |
| 20 mm diameter/2.5 mm wall | | | |
| 26 mm diameter/3 mm wall | | | |
| 32 mm diameter/3 mm wall | | 13-25 mm Elastomeric | |
| 40 mm diameter/3.5 mm wall | | insulation minimum | E 180 C/C, EI 90 C/C |
| 50 mm diameter/4 mm wall | | class B-s3,d0 | |
| 63 mm diameter/4.5 mm wall | | | |
| 75 mm diameter/4.7 mm wall | | | |

A.2.6 Pipe penetration seal with 100 mm deep Astro PFP FR EX Mortar

Penetration Seal: 1000 mm (min.)* LI (Local Interrupted) or CI (Continuous Interrupted) insulated and non-insulated metallic and composite pipes (single) fitted at any position within the aperture (min. separation 30 mm from seal edges), with 100 mm Astro PFP FR EX Mortar flush with the top of the floor



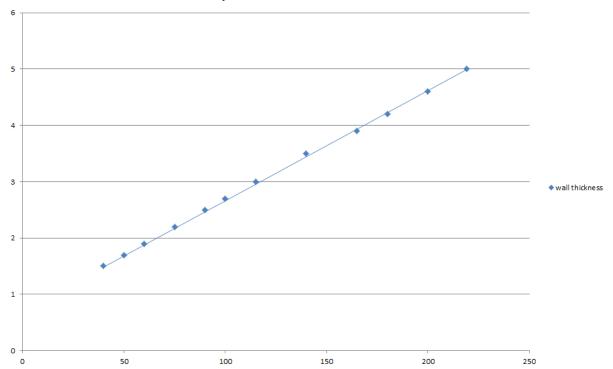
A.2.6.1 Single side penetration seal with pipes

| Services | Maximum | Insulation | Classification |
|---|----------------------|------------|-----------------------|
| | Aperture | | |
| Up to 16 mm diameter steel pipe 1.5-7 mm wall | 2400 mm x 1200 mm | | E 240 C/C, EI 120 C/C |
| Up to 54 mm diameter Copper pipe 1.5- 14.2 mm wall | | None | E 120 C/C, EI 20 C/C |
| 75 mm Alupex composite pipe with 4.6 mm wall | | None | E 240 U/C, EI 20 U/C |

| Services | Maximum | Insulation | Classification |
|------------------------------------|---------------------------------|--|-------------------|
| Mild or stainless steel pipe | Aperture | | |
| 40 mm diameter/1.5-14.2 mm wall* | | 20 mm Stone wool insulation 80 kg/m ³ | EI 240 C/U |
| 40 mm diameter/1.5-14.2 mm wall* | | | |
| 50 mm diameter/1.7-14.2 mm wall* | | | |
| 60 mm diameter/1.8-14.2 mm wall* | | | |
| 75 mm diameter/2.1-14.2 mm wall* | | | |
| 90 mm diameter/2.3-14.2 mm wall* | 2400 | | |
| 100 mm diameter/2.5-14.2 mm wall* | 2400 mm wide by 1200 mm high | 30 mm Stone wool | E 240 C/U, EI 120 |
| 115 mm diameter/2.8-14.2 mm wall* | | insulation 80 kg/m³ | C/U |
| 140 mm diameter/3.2-14.2 mm wall* | | | |
| 165 mm diameter/ 3.6-14.2 mm wall* | | | |
| 180 mm diameter/ 3.9-14.2 mm wall* | | | |
| 200 mm diameter/ 4.2-14.2 mm wall* | | | |
| 219 mm diameter/ 4.5-14.2 mm wall* | | | |

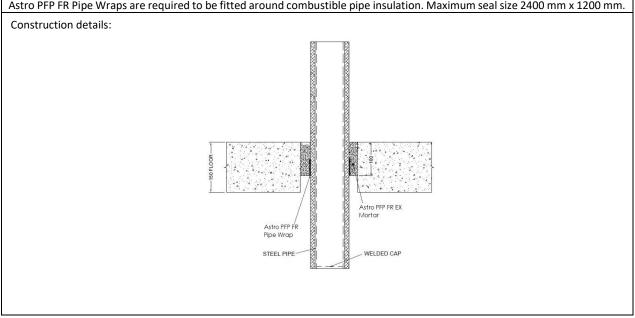
^{*} Typical pipe diameters shown, see below graph for intermediate sizes

Pipe diameter vs Wall thickness



A.2.7 Pipe penetration seal with 100 mm deep Astro PFP FR EX Mortar

Penetration Seal: CS (Continuous Sustained) insulated metallic pipes fitted at any position within the aperture (min. separation 30 mm from seal edges and 30 mm from other services), with 100 mm Astro PFP FR EX Mortar to the top surface of the floor. Astro PFP FR Pipe Wraps are required to be fitted around combustible pipe insulation. Maximum seal size 2400 mm x 1200 mm.

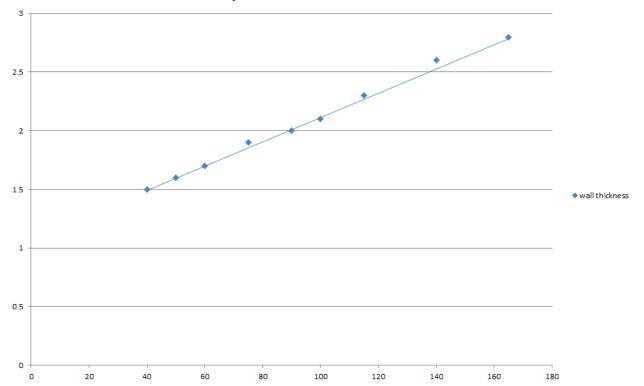


A.2.7.1 Single side penetration seal with cables

| Services | Wrap | Insulation | Classification |
|-----------------------------------|-------------------|---------------------------|-----------------------|
| Mild or stainless steel pipe | | | |
| 40 mm diameter/-14.2 mm wall | | 13 mm | |
| | | Elastomeric | |
| | | insulation | EI 180 C/U |
| | | minimum class B- | |
| | | s3,d0 | |
| 40 mm diameter/1.5-14.2 mm wall* | | | |
| 50 mm diameter/1.6-14.2 mm wall* | 1 off 50 x 1.8 mm | | |
| 60 mm diameter/1.7-14.2 mm wall* | Astro PFP FR Pipe | 12.10 | |
| 75 mm diameter/1.9-14.2 mm wall* | Wrap, fitted at | 13 -19 mm | |
| 90 mm diameter/2-14.2 mm wall* | soffit | Elastomeric insulation | |
| 100 mm diameter/2.1-14.2 mm wall* | | minimum class B- | E 180 C/U, EI 120 C/U |
| 115 mm diameter/2.3-14.2 mm wall* | | s3,d0 | |
| 140 mm diameter/2.6-14.2 mm wall* | | | |
| 165 mm diameter/2.8-14.2 mm wall* | | | |

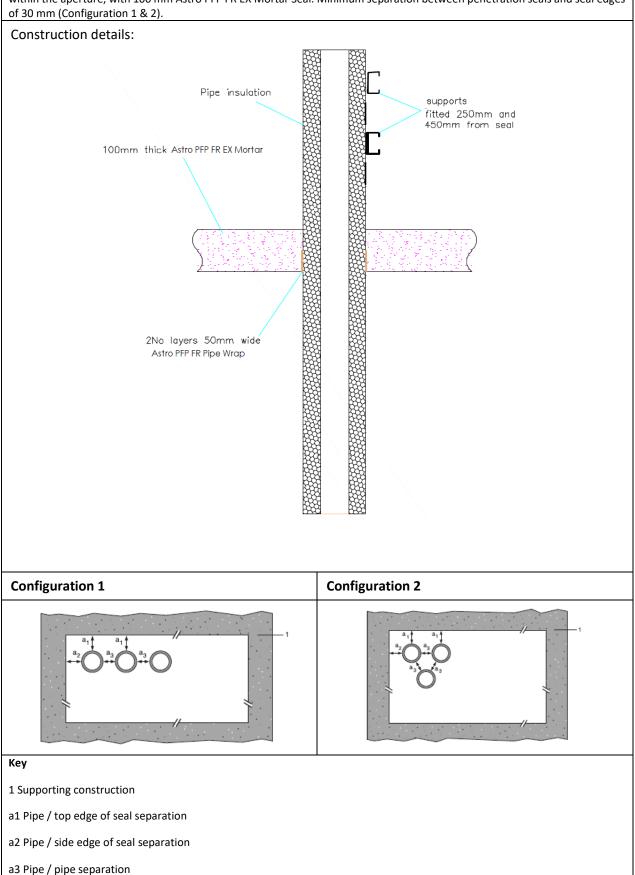
^{*} Typical pipe diameters shown, see below graph for intermediate sizes

Pipe diameter vs Wall thickness



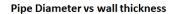
A.2.8 Pipe penetration seal with 100 mm deep Astro PFP FR EX Mortar

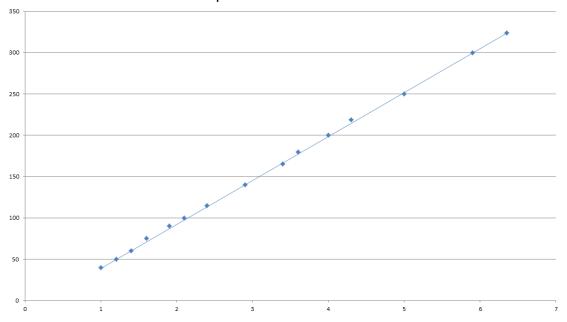
Penetration Seal: CS (Continuous Sustained) insulated metallic pipes sealed with Astro PFP FR Pipe Wraps, fitted at any position within the aperture, with 100 mm Astro PFP FR EX Mortar Seal. Minimum separation between penetration seals and seal edges of 30 mm (Configuration 1 & 2).



A.2.8.1

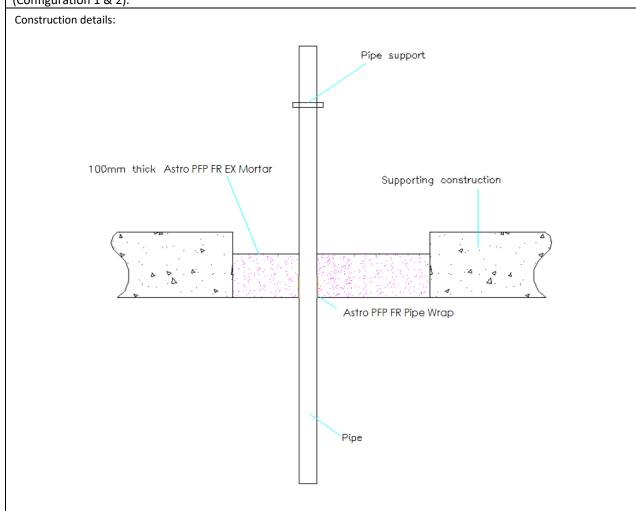
| Mild or stainless steel pipe | Insulation | Astro PFP FR Pipe Wrap | Classification |
|-------------------------------------|---|------------------------|----------------|
| 40 mm diameter/1-14.2 mm wall | 25 mm thick Elastomeric insulation minimum class B- s3,d0 | | EI 240 C/U |
| 40 mm diameter/1-14.2 mm wall* | | | |
| 50 mm diameter/1.2-14.2 mm wall* | | | |
| 60 mm diameter/1.4-14.2 mm wall* | | | |
| 75 mm diameter/1.6-14.2 mm wall* | | | |
| 90 mm diameter/1.9-14.2 mm wall* | | | |
| 100 mm diameter/2.1-14.2 mm wall* | | | |
| 115 mm diameter/2.4-14.2 mm wall* | 05 111151 1 | 50 x 3.6 mm | |
| 140 mm diameter/2.9-14.2 mm wall* | 25mm thick Elastomeric insulation minimum class B- | (2 x 1.8 layer) | E 240 C/U |
| 165 mm diameter/ 3.4-14.2 mm wall* | s3,d0 | | EI 120 C/U |
| 180 mm diameter/ 3.6-14.2 mm wall* | | | |
| 200 mm diameter/ 4.0-14.2 mm wall* | | | |
| 219 mm diameter/ 4.3-14.2 mm wall* | | | |
| 250 mm diameter/ 5.0-14.2 mm wall* | | | |
| 300 mm diameter/ 5.9-14.2 mm wall* | | | |
| 324 mm diameter/ 6.35-14.2 mm wall* | | | |
| 40 mm diameter/1-14.2 mm wall* | | | |
| 50 mm diameter/1.2-14.2 mm wall* | | | |
| 60 mm diameter/1.4-14.2 mm wall* | | | |
| 75 mm diameter/1.6-14.2 mm wall* | | | |
| 90 mm diameter/1.9-14.2 mm wall* | | | |
| 100 mm diameter/2.1-14.2 mm wall* | | | |
| 115 mm diameter/2.4-14.2 mm wall* | 25-50mm thick Elastomeric | | |
| 140 mm diameter/2.9-14.2 mm wall* | insulation minimum class B- | 50 x 5.4 mm | EI 120 C/U |
| 165 mm diameter/ 3.4-14.2 mm wall* | s3,d0 | (3 x 1.8 layer) | ŕ |
| 180 mm diameter/ 3.6-14.2 mm wall* | | | |
| 200 mm diameter/ 4.0-14.2 mm wall* | | | |
| 219 mm diameter/ 4.3-14.2 mm wall* | | | |
| 250 mm diameter/ 5.0-14.2 mm wall* | | | |
| 300 mm diameter/ 5.9-14.2 mm wall* | | | |
| 324 mm diameter/ 6.35-14.2 mm wall* | | | |





A.2.9 Pipe penetration seal with 100 mm deep Astro PFP FR EX Mortar

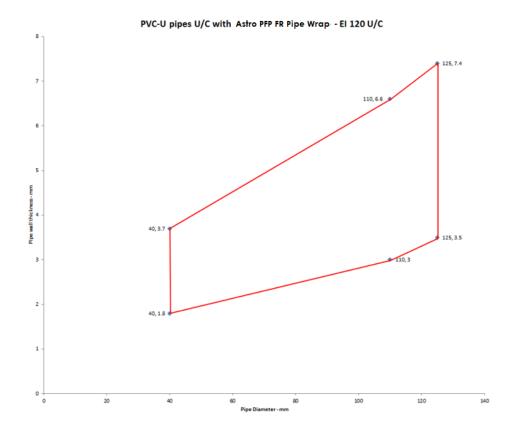
Penetration Seal: Plastic pipes fitted at any position within the aperture, with 100 mm Astro PFP FR EX Mortar to the either surface of the floor or anywhere between. Astro PFP FR Pipe Wraps are required to be fitted to the bottom of the seal, as indicated below. Minimum separation between penetration seals and seal edges of 30 mm (Configuration 1 & 2).

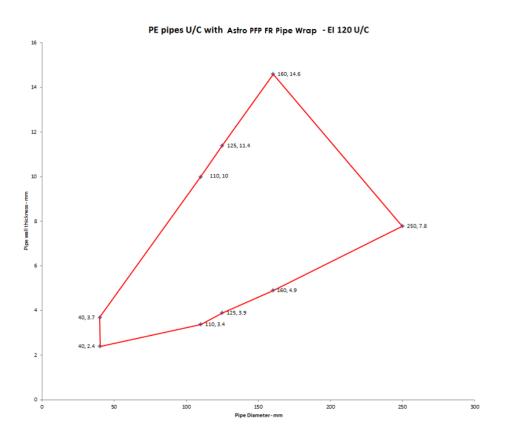


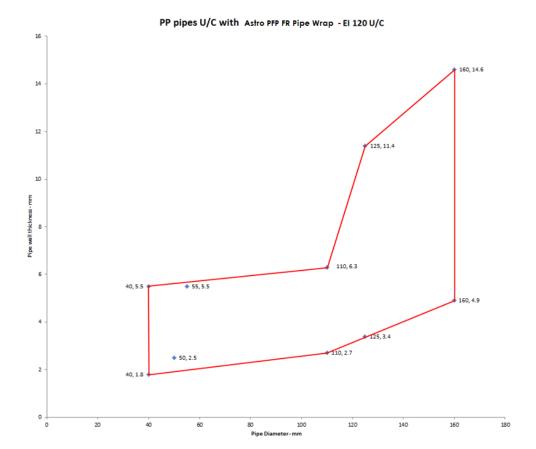
A.2.9.1 Single side penetration seal with pipes

a3 Pipe / pipe separation

| Services | Wrap | Maximum aperture | Classification |
|---|------------------|--------------------|-----------------------|
| PVC-U pipe according to EN 1329-1, EN 1452-1 and | d EN 1453-1, PVC | C-C according to E | N 1566-1 |
| Up to 40 mm diameter / 1.8-3.7 mm wall | 50 x 1.8 mm | | E 180 U/U, EI 120 U/U |
| Up to 110 mm diameter / 3.0-6.6 mm wall | 50 x 3.6 mm | | EI 240 U/C |
| Up to 125 mm diameter / 3.5-7.4 mm wall | 50 x 7.2 mm | 2400 x 1200 | EI 120 U/C |
| Up to 160 mm diameter / 4.5 mm wall | 50 x 10.8 mm | mm | EI 240 C/C |
| Up to 110 mm diameter/ 2.7-6.6 mm wall, containing up to 90mm Ø bundle of up to 14 mm Ø telecom cables | 50 x 3.6 mm | | EI 120 U/C |
| PP pipe according to EN 1451-1 | | | |
| Up to 40 mm diameter /1.8-4.4 mm wall | None | | EI 120 U/C |
| Up to 40 mm diameter /1.8-5.5 mm wall | 50 x 1.8 mm | | EI 120 U/U |
| Up to 50 mm diameter /2.5-5.5 mm wall | 50 x 3.6 mm | | EI 240 C/C |
| Up to 75 mm diameter /3.5-5.5 mm wall | 50 x 3.6 mm | 2400 x 1200 | EI 240 C/C |
| Up to 110 mm diameter /2.7-6.3 mm wall | 50 x 3.6 mm | mm | EI 240 U/C |
| Up to 125 mm diameter /3.4-11.4 mm wall | 50 x 7.2 mm | | EI 240 U/C |
| Up to 160 mm diameter /4.9-14.6 mm wall | 50 x 10.8 mm | | EI 240 U/C |
| Up to 110 mm diameter/ 3.4-6.3 mm wall, containing up to 90mm Ø bundle of up to 14 mm Ø telecom cables | 50 x 3.6 mm | | EI 60 U/C |
| PE pipe according to EN 1519-1, EN 12201-2 and E | N 12666-1, ABS a | according to EN 1 | 455-1 and pipes made |
| rom SAN+PVC according to EN 1565-1 | | | |
| Up to 40 mm diameter / 2.0-4.4 mm wall | None | | EI 120 U/C |
| Up to 40 mm diameter / 2.4-3.7 mm wall | 50 x 1.8 mm | | EI 240 U/U |
| Up to 110 mm diameter / 3.4-10.0 mm wall | 50 x 3.6 mm | 2400 x 1200 | EI 120 U/C |
| Up to 125 mm diameter / 3.9-11.4 mm wall | 50 x 7.2 mm | mm | EI 240 U/C |
| Up to 160 mm diameter / 4.9-14.6 mm wall | 50 x 10.8 mm | | EI 120 U/C |
| Up to 250 mm diameter / 7.8 mm wall | 75 x 12.6 mm | | EI 180 C/C |
| Up to 110 mm diameter/ 2.7-10.0 mm wall, containing up to 90mm Ø bundle of up to 14 mm Ø telecom cables | 50 x 3.6 mm | | E 120 U/C, EI 60 U/C |
| Configuration 1 | Configur | ation 2 | |
| $\begin{array}{c} a_1 \downarrow & a_1 \downarrow \\ a_2 & a_3 \\ \end{array} \begin{array}{c} a_3 \downarrow \\ \end{array} \begin{array}{c} a_3 \\ \end{array} \begin{array}{c} $ | | | |
| Key 1 Supporting construction | I | | |
| a1 Pipe / top edge of seal separation a2 Pipe / side edge of seal separation | | | |

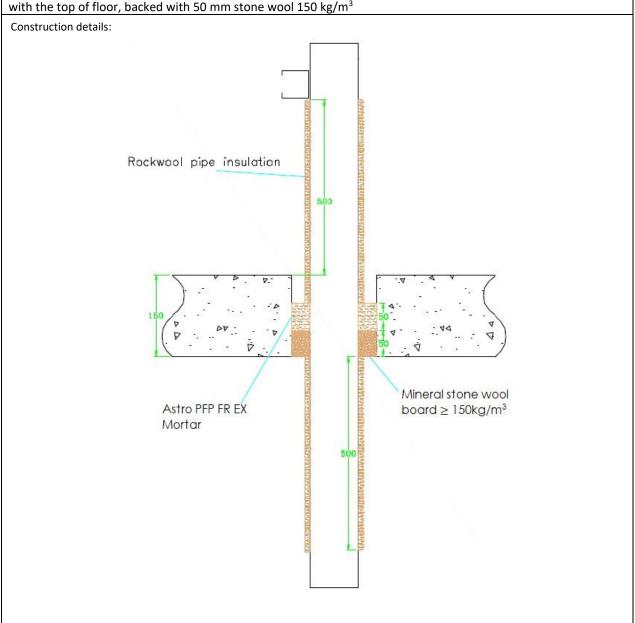






A.2.10 Pipe penetration seal with 50 mm deep Astro PFP FR EX Mortar

Penetration Seal: CI (Continuous Interrupted) or LI (Local Interrupted) insulated composite pipes (single) fitted at any position within the aperture (min. separation 10 mm from seal edges, with 50 mm Astro PFP FR EX Mortar flush with the top of floor, backed with 50 mm stone wool 150 kg/m³

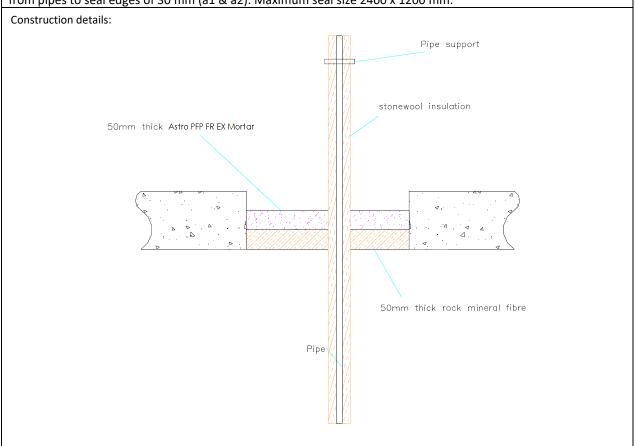


A.2.10.1 Single side penetration seal with pipes

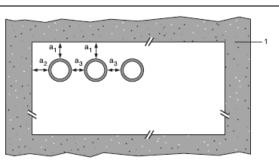
| Services | Maximum Aperture | Insulation | Classification |
|-----------------------------|-------------------|--|-----------------------|
| Geberit Mepla MLC (PE- | | | |
| Xb/Aluminium/PE-HD pipe) | | | |
| 16 mm diameter/2.25 mm wall | | | EI 240 C/C |
| 16 mm diameter/2.25 mm wall | | | |
| 20 mm diameter/2.5 mm wall | | | |
| 26 mm diameter/3 mm wall | | | |
| 32 mm diameter/3 mm wall | 135 x 135 mm | | E 240 C/C, EI 180 C/C |
| 40 mm diameter/3.5 mm wall | | | E 240 C/C, El 180 C/C |
| 50 mm diameter/4 mm wall | | F00 lana | |
| 63 mm diameter/4.5 mm wall | | 500 mm long, | |
| 75 mm diameter/4.7 mm wall | | minimum 20 mm Stone wool insulation | |
| 16 mm diameter/2.25 mm wall | | minimum 80 kg/m ³ | |
| 20 mm diameter/2.5 mm wall | | IIIIIIIIIIIIIIIIIIIIIIIIIIIIIIIIIIIIII | |
| 26 mm diameter/3 mm wall | | | |
| 32 mm diameter/3 mm wall | 2400 1200 | | FI 100 C/C |
| 40 mm diameter/3.5 mm wall | 2400 mm x 1200 mm | | EI 180 C/C |
| 50 mm diameter/4 mm wall | | | |
| 63 mm diameter/4.5 mm wall | | | |
| 75 mm diameter/4.7 mm wall | | | |

A.2.11 Pipe penetration seal with 50 mm deep Astro PFP FR EX Mortar

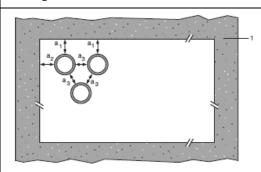
Penetration Seal: CS (Continuous Sustained) insulated metal pipes, uninsulated metal pipes and composite with Astro PFP FR EX Mortar, to either side of the floor, backed with stone wool board 150 kg/m3. Minimum separation from pipes to seal edges of 30 mm (a1 & a2). Maximum seal size 2400 x 1200 mm.



Configuration 1



Configuration 2



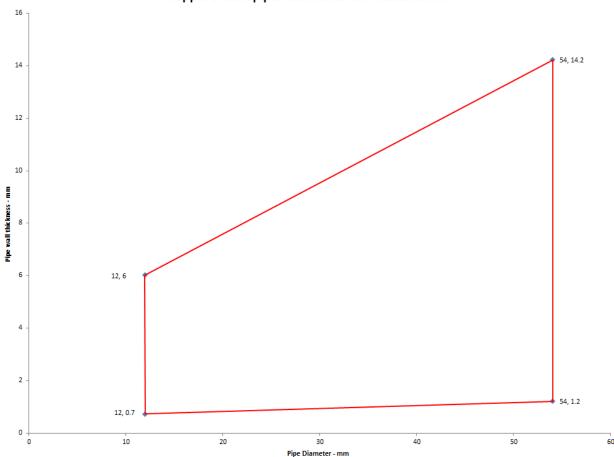
Key

- 1 Supporting construction
- a1 Pipe / top edge of seal separation
- a2 Pipe / side edge of seal separation
- a3 Pipe / pipe separation

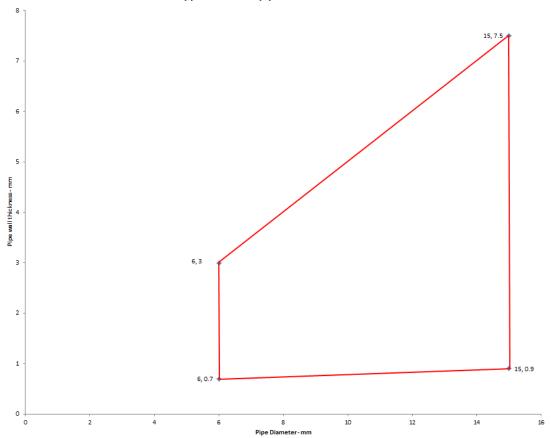
A.2.11.1 Single side penetration seal with pipes

| Services | Maximum Aperture | Insulation | Classification |
|--|-------------------|---|-----------------------|
| Copper or steel pipe | | | |
| 12 -54 mm diameter/0.7-14.2 mm wall | | Minimum 20-80 mm Stone wool insulation minimum 80 kg/m ³ | E 180 C/C, EI 120 C/C |
| 6 mm diameter/0.7-3 mm wall | 2400 mm x 1200 mm | None | E 180 C/C, EI 120 C/C |
| 7-15 mm diameter/0.9-7.5 mm wall | | None | E 180 C/C, EI 30 C/C |
| Steel pipe | | | |
| 4-16 mm diameter/1.0-8.0 mm wall | | None | EI 180 C/U |
| Alupex Pipe | 1 | | |
| 16-20 mm diameter/2.0 mm wall | | None | EI 180 C/C |

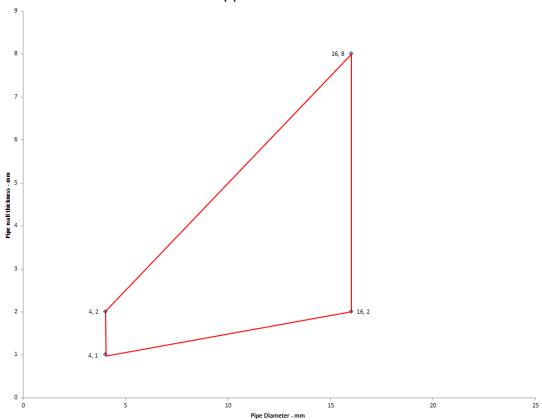
Copper & Steel pipes with Stonewool Insulation CS





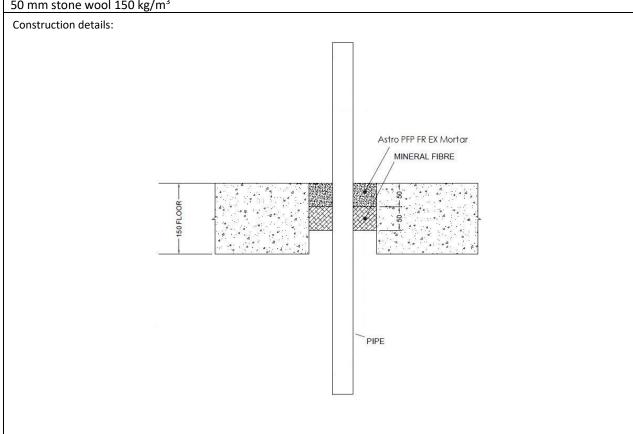


Steel pipes without Insulation



A.2.12 Pipe penetration seal with 50 mm deep Astro PFP FR EX Mortar

Penetration Seal: Plastic pipes (single) fitted at any position within the aperture (min. separation 30 mm from seal edges and 30 mm from other services), with 50 mm Astro PFP FR EX Mortar flush with the top of floor, backed with 50 mm stone wool 150 kg/m³

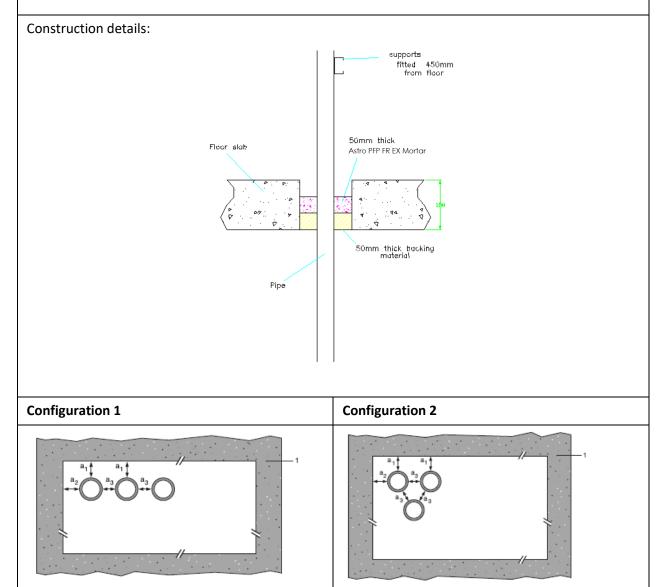


A.2.12.1 Single side penetration seal with cables

| Services | Wrap | Maximum | Classification |
|------------------------------------|-----------|----------------|----------------|
| | | aperture | |
| 40 mm diameter /3 mm wall PP pipe | | | |
| according to EN 1451-1 | | | |
| 40 mm diameter /4 mm wall PE pipe | | | |
| according to EN 1519-1, EN 12201-2 | None | | EI 120 C/C |
| and EN 12006-1\$, ABS according to | | | |
| EN 1455-1 and pipes made from | | | |
| SAN+PVC according to EN 1565-1 | | 2400 x 1200 mm | |
| 110 mm diameter /4.3 mm wall PE | | | |
| pipe according to EN 1519-1, EN | | | |
| 12201-2 and EN 12006-1\$, ABS | 50 x 2 mm | | EI 60 C/C |
| according to EN 1455-1 and pipes | | | Li do c/ c |
| made from SAN+PVC according to EN | | | |
| 1565-1 | | | |

A.2.13 Pipe penetration seal with 50 mm deep Astro PFP FR EX Mortar

Penetration Seal: Combustible pipes sealed with Astro PFP FR EX Mortar, to either side of the floor, backed with stone wool board 150 kg/m³. Minimum separation between pipes of 30 mm (a_3) and from seal edges 30 mm ($a_1 \& a_2$). Maximum seal size 2400 x 1200 mm.



Key

- 1 Supporting construction
- a1 Pipe / top edge of seal separation
- a2 Pipe / side edge of seal separation
- a3 Pipe / pipe separation

A.2.13.1 Single side penetration seal with cables

| Services | Seal Depth | Permitted configuration | Classification |
|---|------------|-----------------------------------|----------------|
| | | for seal separation | |
| PVC-U pipe according to EN 1329-1, EN 1452-2 and EN 1453-1^, PVC-C according to EN 1566-1 | | | |
| Diameter 16 mm, wall thickness 1.6 – 3.4 mm, to diameter 40 mm, wall thickness 1.9-3.0 mm | 50 mm | 1 & 2 between all specified pipes | EI 120 U/C, CC |

A.2.14 Cable penetration seal with 150 mm deep Astro PFP FR EX Mortar

Penetration Seal: Cables fitted with Astro PFP FR EX Mortar to either side of floor. Maximum seal size of 1200 x 2400 mm and minimum separation between cables and the edge of the seal of 30 mm.

Construction details:

Supports
fitted 450mm
from floor

Astro PFP FR EX Mortar
150mm thick

Coble/tray

Coble/tray

Coble/tray

Cable/tray

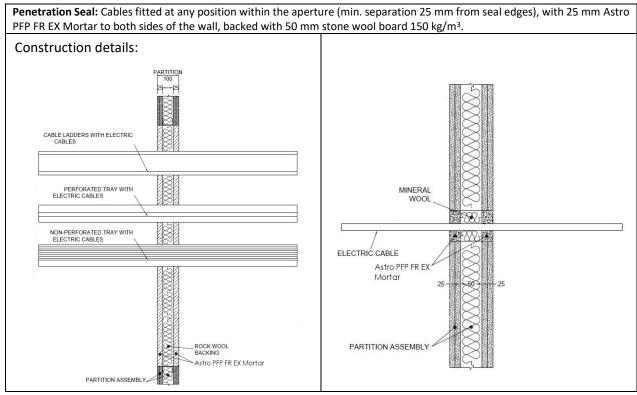
Cable/tray

A.2.14.1 Single side penetration seal with cables

| Services | Mortar depth | Backing | Insulation | Classification |
|---|-----------------|---------|-------------|----------------|
| Blank seals | | | | E 240 EI 180 |
| Electric cables up to 21 mm diameter, single or in a bundle. | | | | E 240 EI 120 |
| Steel cable trays and ladders up to 500 mm wide | | | | E 240 El 120 |
| Electric cables 22-50 mm diameter, single or in a bundle. | - 150 mm None | e None | E 240 EI 90 | |
| Electric cables 51-80 mm diameter, single or in a bundle. | | m None | None | E 90 EI 60 |
| Cables up to 21mm \emptyset in tied bundles up to 100mm \emptyset | | | | El 120 |
| Unsheathed wire up to 24 mm diameter | | | | Li 120 |

A.3 Flexible wall constructions according to 1.2.1 with wall thickness of minimum 100 mm

A.3.1 Cable penetration seal with 25 mm deep Astro PFP FR EX Mortar to both faces backed with 50 mm mineral fibre board

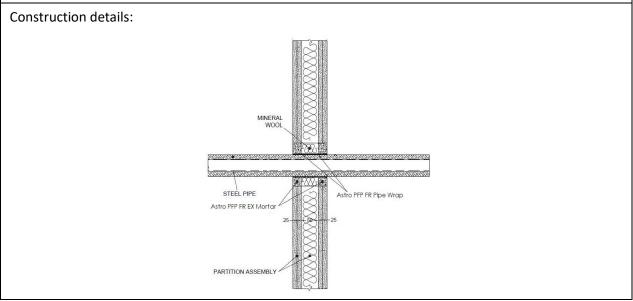


A.3.1.1 Double side penetration seal with cables

| Services | Maximum aperture | Classification |
|---|------------------------|------------------------|
| None (blank) | | EI 120 |
| Single electrical cables up to 21 mm Ø (min.100 separation from other services | | E 120, EI 90 |
| Electrical cables up to 80 mm Ø (single, bundled and on trays) Cables up to 21mm Ø in tied bundles up to 100mm Ø | 2400 mm | E 120, El 60 |
| Steel cable trays & ladders | wide x 1200 mm high | |
| Steel conduit up to 16 mm Ø | _ | E 120 C/U, EI 60 C/U |
| copper conduit up to 16 mm Ø | | E 120 C/U, EI 45 C/U |
| Unsheathed wires up to 24 mm Ø | | E 120, EI 45 |
| PVC conduit up to 16 mm Ø | | EI 120 C/U, EI 120 C/C |

A.3.2 Pipe penetration seal with 25 mm deep Astro PFP FR EX Mortar to both faces backed with 50 mm mineral fibre board

Penetration Seal: CS (Continuous Sustained) insulated metallic pipes fitted at any position within the aperture (min. separation 30 mm from seal edges), with 25 mm Astro PFP FR EX Mortar to both sides of the wall, backed with 50 mm stone wool board 150 kg/m³ or 50 mm Astro PFP FR EX Mortar to both sides of the wall without backing*. Astro PFP FR Pipe Wraps are required to be fitted to both faces of the seal.

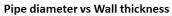


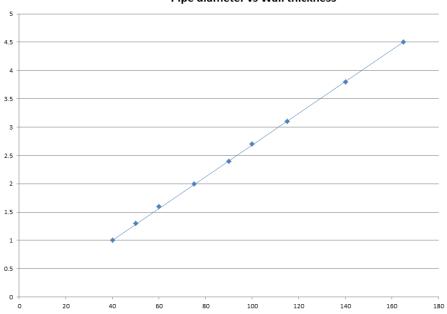
^{*} Maximum seal size of 2400 mm wide x 1200 mm high

A.3.2.1 Double side penetration seal with pipes

| Services | Wrap | Insulation | Classification |
|------------------------------------|--|---------------------------|----------------------|
| Mild or stainless steel pipe | | | |
| 40 mm diameter/1-14.2 mm wall | 2 off 50 x 1.8 mm | | |
| | Astro PFP FR Pipe | | |
| | Wrap, one fitted | | EI 120 C/U |
| | flush to each face of | | |
| | seal | | |
| 40 mm diameter/1-14.2 mm wall* | | | |
| 50 mm diameter/1.3-14.2 mm wall* | | 13 mm | |
| 60 mm diameter/1.6-14.2 mm wall* |] | Elastomeric insulation | |
| 75 mm diameter/2-14.2 mm wall* | 2 off 50 x 3.6 mm Astro PFP FR Pipe | minimum class | |
| 90 mm diameter/2.4-14.2 mm wall* | Wrap, one fitted | B-s3,d0 | E 120 C/U, EI 60 C/U |
| 100 mm diameter/2.7-14.2 mm wall* | flush to each face of seal | | , , , |
| 115 mm diameter/3.1-14.2 mm wall* | | | |
| 140 mm diameter/3.8-14.2 mm wall* | | | |
| 165 mm diameter/ 4.5-14.2 mm wall* | | | |

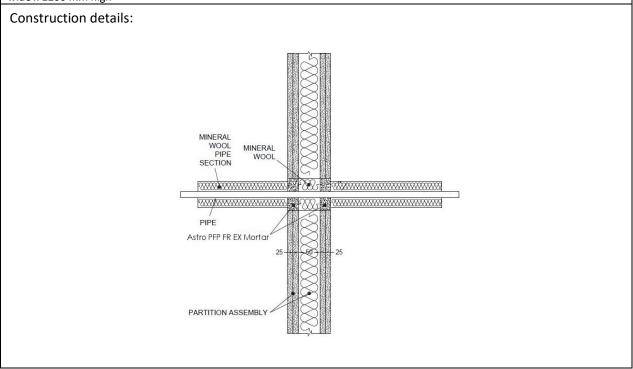
^{*} Typical pipe diameters shown, see below graph for intermediate sizes





A.3.3 Pipe penetration seal with 25 mm deep Astro PFP FR EX Mortar to both faces backed with 50 mm mineral fibre board

Penetration Seal: 500 mm (min.)* LI (Local Interrupted) or CI (Continuous Interrupted) insulated metallic (and composite) pipes (single) fitted at any position within the aperture (min. separation 30 mm from seal edges and from other services), with 25 mm Astro PFP FR EX Mortar to both sides of the wall backed with 50 mm stone wool board 150 kg/m³. Maximum seal size 2400 mm wide x 1200 mm high



^{*} Minimum 600 mm long insulation required for Alupex pipe.

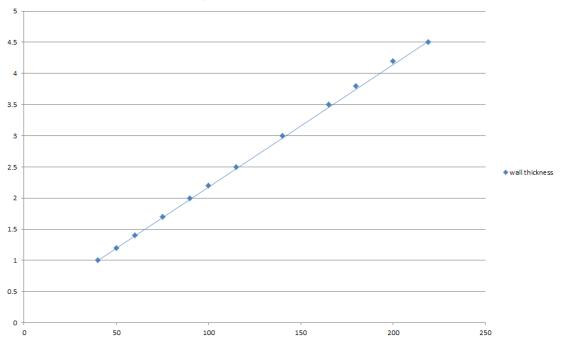
A.3.3.1 Double side penetration seal with pipes

| Services | Insulation | Classification |
|--|--|---|
| Copper pipe up to 54 mm diameter/1-14.2 mm wall | 20 mm stone wool 80 kg/m ³ | EI 120 C/C |
| Alupex composite pipe 75 mm diameter/7.5 mm wall | 600 mm length of 25 mm AES Fibre ≥ 128kg/m³ | EI 60 U/U, EI 60 U/C, EI 60 C/U. EI 60 C/C |

| Services | Insulation | Classification |
|-----------------------------------|---------------------------------------|---------------------------|
| Mild or stainless steel pipe | | |
| 40 mm diameter/1-14.2 mm wall | 20 mm stone wool 80 kg/m ³ | EI 120 C/U |
| 40 mm diameter/1-14.2 mm wall* | | |
| 50 mm diameter/1.2-14.2 mm wall* | | |
| 60 mm diameter/1.4-14.2 mm wall* | | |
| 75 mm diameter/1.7-14.2 mm wall* | | |
| 90 mm diameter/2-14.2 mm wall* | | |
| 100 mm diameter/2.2-14.2 mm wall* | 20 1 1001 / 3 | 5 4 2 2 2 4 4 5 4 2 2 4 4 |
| 115 mm diameter/2.5-14.2 mm wall* | 30 mm stone wool 80 kg/m ³ | E 120 C/U, EI 90 C/U |
| 140 mm diameter/3-14.2 mm wall* | | |
| 165 mm diameter/3.5-14.2 mm wall* | | |
| 180 mm diameter/3.8-14.2 mm wall* | | |
| 200 mm diameter/4.2-14.2 mm wall* | | |
| 219 mm diameter/4.5-14.2 mm wall* | | |

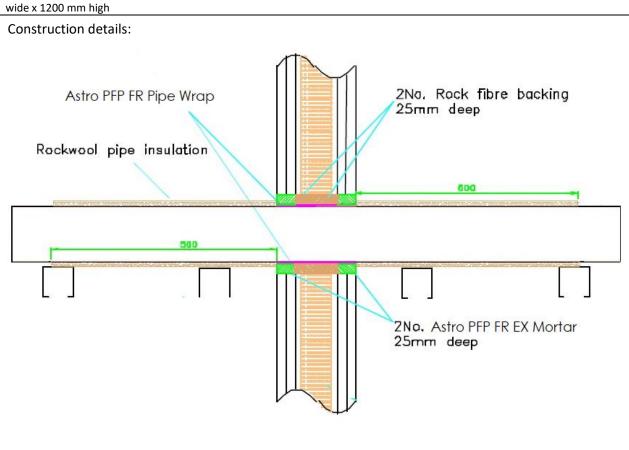
^{*} Typical pipe diameters shown, see below graph for intermediate sizes

Pipe diameter vs Wall thickness



A.3.4 Pipe penetration seal with 25 mm deep Astro PFP FR EX Mortar to both faces backed with 50 mm mineral fibre board

Penetration Seal: 500 mm (min.)* LI (Local Interrupted) or CI (Continuous Interrupted) insulated metallic (and composite) pipes (single) fitted at any position within the aperture (min. separation 30 mm from seal edges and from other services), with 25 mm Astro PFP FR EX Mortar to both sides of the wall backed with 50 mm stone wool board 150 kg/m3. Maximum seal size 2400 mm wide x 1200 mm high

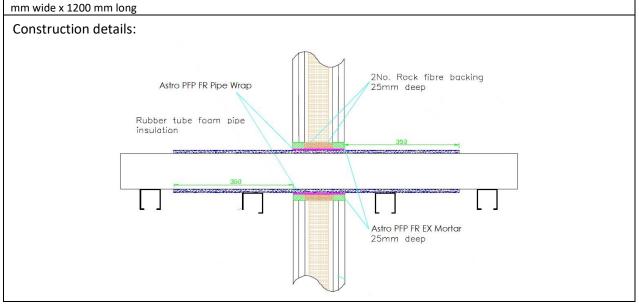


A.3.4.1 Double side penetration seal with pipes

| Services | Insulation | Classification |
|--|------------------------|----------------|
| Geberit Mepla MLC (PE-Xb/Aluminium/PE-HD) pipe | | |
| 16 mm diameter/2.25 mm wall | | |
| 20 mm diameter/2.5 mm wall | | |
| 26 mm diameter/3 mm wall | | |
| 32 mm diameter/3 mm wall | Minimum 20 mm stone | EL 130 C/C |
| 40 mm diameter/3.5 mm wall | wool, minimum 80 kg/m³ | EI 120 C/C |
| 50 mm diameter/4 mm wall | | |
| 63 mm diameter/4.5 mm wall | | |
| 75 mm diameter/4.7 mm wall | | |

A.3.5 Pipe penetration seal with 25 mm deep Astro PFP FR EX Mortar to both faces backed with 50 mm mineral fibre board

Penetration Seal: CS (Continuous Sustained) insulated metallic and composite pipes fitted at any position within the aperture (min. separation 25 mm from seal edges), with 25 mm Astro PFP FR EX Mortar to both sides of the wall, backed with 25 mm stone wool 150 kg/m3*. Astro PFP FR Pipe Wraps are required to be fitted to both faces of the seal. Maximum seal size 2400 mm wide x 1200 mm long

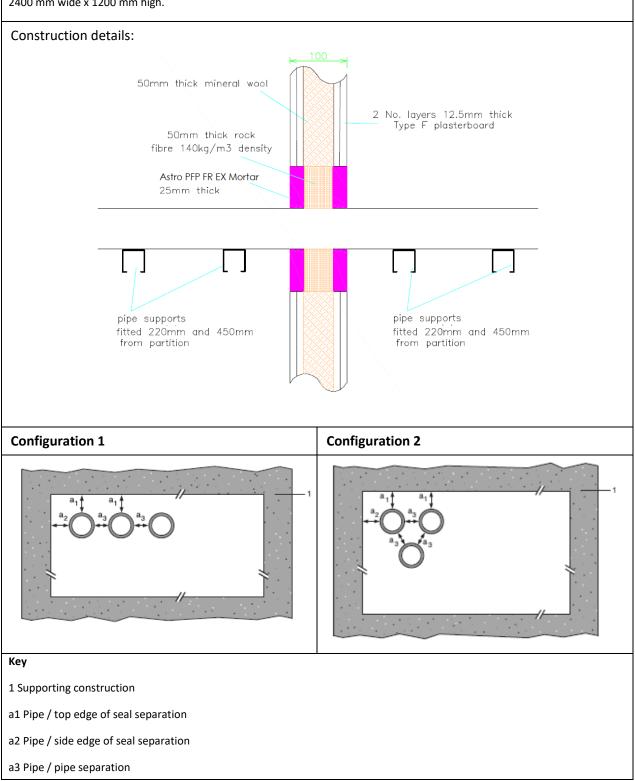


A.3.5.1 Double side penetration seal with pipes

| Services | Wrap | Insulation | Classification | | |
|--|--|--|----------------|--|--|
| Copper pipe | | | | | |
| 12-54 mm diameter/1-1.2 mm wall | 50 x 3.6 mm Astro PFP FR Pipe Wrap fitted to both sides of the seal | 9-25 mm Elastomeric insulation minimum class B-s3,d0 | EI 120 C/C | | |
| Geberit Mepla MLC (PE-Xb/Aluminium/PE-HD pipe) | | | | | |
| 16 mm diameter/2.25 mm wall | 50 x 3.6 mm Astro PFP FR Pipe Wrap fitted to both sides of | 9-25 mm Elastomeric insulation minimum class B-s3,d0 | EI 120 C/C | | |
| 20 mm diameter/2.5 mm wall | | | | | |
| 26 mm diameter/3 mm wall | | | | | |
| 32 mm diameter/3 mm wall | | | | | |
| 40 mm diameter/3.5 mm wall | | | | | |
| 50 mm diameter/4 mm wall | the seal | | | | |
| 63 mm diameter/4.5 mm wall | | | | | |
| 75 mm diameter/4.7 mm wall | | | | | |

A.3.6 Pipe penetration seal with 25 mm deep Astro PFP FR EX Mortar to both faces backed with 50 mm mineral fibre board

Penetration Seal: Combustible pipes sealed with Astro PFP FR EX Mortar, to both sides of the wall, backed with stone wool board 140 kg/m³. Minimum separation between pipes of 30 mm (a_3) and from seal edges 30 mm (a_1 & a_2). Maximum seal size 2400 mm wide x 1200 mm high.

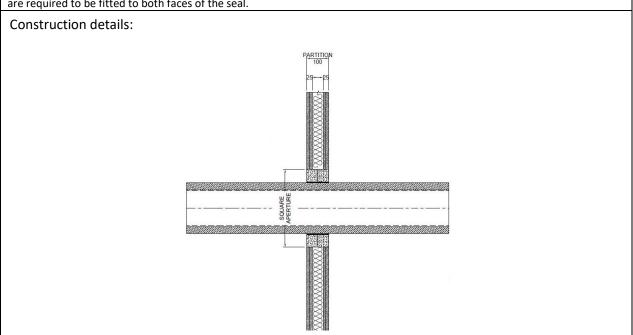


A.3.6.1 Double side penetration seal with pipes

| Services | Seal Depth | Permitted configuration for seal separation | Classification | | | |
|--|------------|---|-----------------|--|--|--|
| PVC-U pipe according to EN 1329-1, EN 1452-2 and EN 1453-1, PVC-C according to EN 1566-1 | | | | | | |
| Diameter up to 32 mm, wall thickness 1.6 – 2.4 mm | 25 mm | 1 & 2 between all specified pipes | EI 120 U/C, C/C | | | |
| PE pipe according to EN 1519-1, EN 12201-2 and EN 12006-1, ABS according to EN 1455-1 and pipes made from SAN+PVC according to EN 1565-1 | | | | | | |
| Diameter up to 32 mm, wall thickness 1.8 – 3.0 mm | 25 mm | 1 & 2 between all specified pipes | EI 120 U/C, C/C | | | |
| PP pipe according to EN 1852-1: 2009 | | | | | | |
| Diameter up to 32 mm, wall thickness 1.9 – 4.4 mm | 25 mm | 1 & 2 between all specified pipes | EI 120 U/C, C/C | | | |

A.3.7 Pipe penetration seal with 50 mm deep Astro PFP FR EX Mortar to both faces

Penetration Seal: CS (Continuous Sustained) insulated metallic pipes fitted at any position within the aperture (min. separation 30 mm from seal edges), 50 mm Astro PFP FR EX Mortar to both sides of the wall without backing*. Astro PFP FR Pipe Wraps are required to be fitted to both faces of the seal.



^{*} Maximum seal size of 2400 mm wide x 1200 mm high

A.3.7.1 Double side penetration seal with pipes

| Services | Wrap | Insulation | Classification |
|------------------------------------|---|--|----------------------|
| Mild or stainless steel pipe | | | |
| 40 mm diameter/1-14.2 mm wall* | | | |
| 50 mm diameter/1.3-14.2 mm wall* | | | |
| 60 mm diameter/1.6-14.2 mm wall* | 2 off 50 x 3.6 mm Astro PFP FR Pipe Wrap, one fitted flush to each face of seal | 13 -32 mm Elastomeric insulation minimum class B-s3,d0 | E 120 C/U, EI 60 C/U |
| 75 mm diameter/2-14.2 mm wall* | | | |
| 90 mm diameter/2.4-14.2 mm wall* | | | |
| 100 mm diameter/2.7-14.2 mm wall* | | | |
| 115 mm diameter/3.1-14.2 mm wall* | | | |
| 140 mm diameter/3.8-14.2 mm wall* | | | |
| 165 mm diameter/ 4.5-14.2 mm wall* | | | |

^{*} Typical pipe diameters shown, see below graph for intermediate sizes

Pipe diameter vs Wall thickness

